ЕСТ301	LINEAR INTEGRATED CIRCUITS	CATEGORY	L	T	Р	CREDITS
EC 1301	LINEAR INTEGRATED CIRCUITS	PCC	3	1	0	4

**Preamble:** This course aims to develop the skill to design circuits using operational amplifiers and other linear ICs for various applications.

Prerequisite: EC202 Analog Circuits

**Course Outcomes:** After the completion of the course the student will be able to

	TROUMOROGICAL		
CO 1	Understand Op Amp fundamentals and differential amplifier configurations		
CO 2 Design operational amplifier circuits for various applications			
CO 3	Design Oscillators and active filters using opamps		
CO4	Explain the working and applications of timer, VCO and PLL ICs		
CO5	Outline the working of Voltage regulator IC's and Data converters		

#### Mapping of course outcomes with program outcomes

	<b>PO</b> 1	<b>PO 2</b>	PO 3	<b>PO 4</b>	<b>PO 5</b>	PO 6	<b>PO 7</b>	<b>PO 8</b>	<b>PO 9</b>	PO	PO	PO
										10	11	12
CO 1	3	3	1	2								1
CO 2	3	3	2	2	2							1
CO 3	3	3	2	2	2							1
CO 4	3	3	1	2	2							1
CO 5	3	3	2	2	2							1

#### **Assessment Pattern**

Bloom's Catego	ory	Continuous Ass Tests	essment	End Semester Examination
		1	2	
Remember	K1	10	10	10
Understand	K2	30	30	60
Apply	К3	10	10	30
Analyse	K4			
Evaluate	1		1	
Create				

#### Mark distribution

Total Marks	CIE	ESE	ESE Duration
150	50	100	3 hours

#### **Continuous Internal Evaluation Pattern:**

Attendance	: 10 marks
Continuous Assessment Test (2 numbers)	: 25 marks
Assignment/Quiz/Course project	: 15 marks

**End Semester Examination Pattern:** There will be two parts; Part A and Part B. Part A contain 10 questions with 2 questions from each module, having 3 marks for each question. Students should answer all questions. Part B contains 2 questions from each module of which student should answer any one. Each question can have maximum 2 sub-divisions and carry 14 marks.

#### **Course Level Assessment Questions**

#### **Course Outcome 1 (CO1): Analyze differential amplifier configurations**.

- 1. Explain the working of BJT differential amplifiers.
- 2. Calculate the input resistance, output resistance, voltage gain and CMRR of differential amplifiers.
- 3. Explain the non-ideal parameters of differential amplifiers.
- 4. Derive CMRR, input resistance and output resistance of a dual input balanced output differential amplifier configuration.

## Course Outcome 2 (CO2): Design operational amplifier circuits for various applications.

- 1. Design an opamp circuit to obtain an output voltage V0=-(2V1+4V2+3V3)
- 2. A 741C op-amp is used as an inverting amplifier with a gain of 50. The voltage gain vs frequency curve of 741C is flat upto 20kHz. What maximum peak to peak input signal can be applied without distorting the output?
- 3. With the help of a neat circuit diagram, derive the equation for the output voltage of an Instrumentation amplifier.
- 4. With the help of circuit diagrams and graphs, explain the working of a Full wave Precision rectifier.

#### Course Outcome 3 (CO3): Design active filters using opamps

- 1. Derive the design equations for a second order Butterworth active low pass filter.
- 2. Design a Notch filter to eliminate power supply hum (50 Hz).
- 3. Design a first order low pass filter at a cut-off frequency of 2kHz with a pass band gain of 3

## Course Outcome 4 (CO4): Explain the working and applications of specialized ICs

- 1. With the help of internal diagram explain the monostable operation of timer IC 555. Draw the input and different output waveforms. Derive the equation for pulse width.
- 2. Explain the operation of Phase Locked Loop. What is lock range and capture range? Realize a summing amplifier to obtain a given output voltage.

3. Design a circuit to multiply the incoming frequency by a factor of 5 using 565 PLL.

# Course Outcome 5 (CO5): Outline the working of Voltage regulator IC's and Data converters

- 1. What is the principle of operation of Dual slope ADC. Deduce the relationship between analogue input and digital output of the ADC.
- 2. Explain how current boosting is achieved using I.C 723
- 3. Explain the working of successive approximation ADC

#### SYLLABUS

#### Module 1:

**Operational amplifiers(Op Amps):** The 741 Op Amp, Block diagram, Ideal op-amp parameters, typical parameter values for 741, Equivalent circuit, Open loop configurations, Voltage transfer curve, Frequency response curve.

**Differential Amplifiers:** Differential amplifier configurations using BJT, DC Analysis- transfer characteristics; AC analysis- differential and common mode gains, CMRR, input and output resistance, Voltage gain. Constant current bias, constant current source; Concept of current mirror-the two transistor current mirror, Wilson and Widlar current mirrors.

#### Module 2:

**Op-amp with negative feedback**: General concept of Voltage Series, Voltage Shunt, current series and current shunt negative feedback, Op Amp circuits with voltage series and voltage shunt feedback, Virtual ground Concept; analysis of practical inverting and non-inverting amplifiers for closed loop gain, Input Resistance and Output Resistance.

**Op-amp applications:** Summer, Voltage Follower-loading effects, Differential and Instrumentation Amplifiers, Voltage to current and Current to voltage converters, Integrator, Differentiator, Precision rectifiers, Comparators, Schmitt Triggers, Log and antilogamplifiers.

#### Module 3:

**Op-amp Oscillators and Multivibrators:** Phase Shift and Wien-bridge Oscillators, Triangular and Sawtooth waveform generators, Astable and monostable multivibrators.

Active filters: Comparison with passive filters, First and second order low pass, High pass, Band pass and band reject active filters, state variable filters.

#### Module 4 :

**Timer and VCO:** Timer IC 555- Functional diagram, Astable and monostable operations;. Basic concepts of Voltage Controlled Oscillator and application of VCO IC LM566,

**Phase Locked Loop** – Operation, Closed loop analysis, Lock and capture range, Basic building blocks, PLL IC 565, Applications of PLL.

#### Module 5:

**Voltage Regulators:** Fixed and Adjustable voltage regulators, IC 723 – Low voltage and high voltage configurations, Current boosting, Current limiting, Short circuit and Fold-back protection. **Data Converters:** Digital to Analog converters, Specifications, Weighted resistor type and R-2R Ladder type.

Analog to Digital Converters: Specifications, Flash type and Successive approximation type.

#### **Text Books**

1. Roy D. C. and S. B. Jain, Linear Integrated Circuits, New Age International, 3/e, 2010

#### **Reference Books**

- 1. DFranco S., Design with Operational Amplifiers and Analog Integrated Circuits, 3/e, Tata McGraw Hill, 2008
- 2. Gayakwad R. A., Op-Amps and Linear Integrated Circuits, Prentice Hall, 4/e, 2010
- 3. Salivahanan S. and V. S. K. Bhaaskaran, Linear Integrated Circuits, Tata McGraw Hill, 2008.
- 4. Botkar K. R., Integrated Circuits, 10/e, Khanna Publishers, 2010
- 5. C.G. Clayton, Operational Amplifiers, Butterworth & Company Publ. Ltd. Elsevier, 1971
- David A. Bell, Operational Amplifiers & Linear ICs, Oxford University Press, 2<sup>nd</sup> edition,2010
- R.F. Coughlin & Fredrick Driscoll, Operational Amplifiers & Linear Integrated Circuits,6<sup>th</sup> Edition, PHI,2001
- 8. Sedra A. S. and K. C. Smith, Microelectronic Circuits, 6/e, Oxford University Press, 2013.

#### **Course Contents and Lecture Schedule**

No	Topic	No. of Lectures
1	Operational amplifiers	(9)
1.1	The 741 Op Amp, Block diagram, Ideal op-amp parameters, typical parameter values for 741	1
1.2	Equivalent circuit, Open loop configurations, Voltage transfer curve, Frequency response curve.	1
1.3	Differential amplifier configurations using BJT, DC Analysis- transfer characteristics	2
1.4	AC analysis- differential and common mode gains, CMRR, input and output resistance, Voltage gain	2
1.5	Constant current bias and constant current source	1
1.6	Concept of current mirror, the two transistor current mirror Wilson and Widlar current mirrors.	2
2	<b>Op-amp with negative feedback and Op-amp applications</b>	(11)

2.1	General concept of Voltage Series, Voltage Shunt, current series and current shunt negative feedback	1
2.2	Op Amp circuits with voltage series and voltage shunt feedback, Virtual ground Concept	1
2.3	Analysis of practical inverting and non-inverting amplifier	2
2.4	Summer, Voltage Follower-loading effect	1
2.5	Differential and Instrumentation Amplifiers	1
2.6	Voltage to current and Current to voltage converters	1
2.7	Integrator, Differentiator	1
2.8	Precision rectifiers-half wave and full wave	1
2.9	Comparators, Schmitt Triggers	1
2.10	Log and antilog amplifier	1
3	Op-amp Oscillators and Multivibrators	(10)
3.1	Phase Shift and Wien-bridge Oscillators,	2
3.2	Triangular and Sawtooth waveform generators, Astable and monostable multivibrators	2
3.3	Comparison, design of First and second order low pass and High pass active filters	2
3.4	Design of Second Order Band pass and band reject filters	2
3.5	State variable filters	2
4	Timer, VCO and PLL	(9)
4.1	Timer IC 555- Functional diagram, Astable and monostable operations.	2
4.2	Basic concepts of Voltage Controlled Oscillator	1
4.3	Application of VCO IC LM566	2
4.4	PLL Operation, Closed loop analysis Lock and capture range.	2
4.5	Basic building blocks, PLL IC 565, Applications of PLL	2
5	Voltage regulators and Data converters	(9)
5.1	Fixed and Adjustable voltage regulators	1
5.2	IC 723 – Low voltage and high voltage configurations,	2
5.3	Current boosting, Current limiting, Short circuit and Fold-back protection.	2
5.4	Digital to Analog converters, Specifications, Weighted resistor type and R-2R Ladder type.	2
5.5	Analog to Digital Converters: Specifications, Flash type and Successive approximation type.	2

#### Assignment:

Assignment may be given on related innovative topics on linear IC, like Analog multiplier- Gilbert multiplier cell, variable trans-conductance technique, application of analog multiplier IC AD633., sigma delta or other types of ADC etc. At least one assignment should be simulation of opamp circuits on any circuit simulation software. The following simulations can be done in QUCS, KiCad or PSPICE.(The course instructor is free to add or modify the list)

1. Design and simulate a BJT differential amplifier. Observe the input and output signals. Plot the AC frequency response

2. Design and simulate Wien bridge oscillator for a frequency of 10 kHz. Run a transient simulation and observe the output waveform.

3. Design and implement differential amplifier and measure its CMRR. Plot its transfer characteristics.

4. Design and simulate non-inverting amplifier for gain 5. Observe the input and output signals. Run the ac simulation and observe the frequency response and 3– db bandwidth.

5. Design and simulate a 3 bit flash type ADC. Observe the output bit patterns and transfer characteristics

6. Design and simulate R - 2R DAC circuit.

7. Design and implement Schmitt trigger circuit for upper triggering point of +8 V and a lower triggering point of -4 V using op-amps.



# **Model Question**

## APJ ABDUL KALAM TECHNOLOGICAL UNIVERSITY

#### FIFTH SEMESTER B.TECH DEGREE EXAMINATION, (Model Question Paper)

#### Course Code: ECT301

#### Program: Electronics and Communication Engineering Course Name: Linear Integrated Circuits

Max. Marks: 100

**Duration: 3 Hours** 

# PART A

Answer ALL Questions. Each Carries 3 mark.

1.	Draw and list the functions of 741 IC pins	K1
2.	Define slew rate with its unit. What is its effect at the output signal?	K2
3.	How the virtual ground is different from actual ground?	K2
4.	A differential amplifier has a common mode gain of 0.05 and difference mode gain	of
	1000.Calculate the output voltage for two signals $V1 = 1 \text{ mV}$ and $V2 = 0.9 \text{ Mv}$	K3
5.	Design a non-inverting amplifier for a gain of 11	K3
6.	Design a second order Butterworth Low Pass Filter with fH= 2KHz	K3
7.	Draw the circuit of monostable multivibrator using opamp.	K1
8.	What is the principle of VCO?.	K1
9.	Mention 3 applications of PLL.	K2
10.	. Define the following terms with respect to DAC (i)Resolution (ii)Linearity	
(ii	i) Full scale output voltage	K2
	Differentiate between line and load regulations.	K3

# PART – B

Answer one question from each module; each question carries 14 marks.

	Module I			
11. a)	Derive CMRR, input resistance and output resistance of a dual input balanced output differential amplifier configuration.	7	CO1	K3
11. b)	What is the principle of operation of Wilson current mirror and its advantages? Deduce the expression for its current gain.	7	CO1	K2
	OR			
12.a)	Draw the equivalent circuit of an operational amplifier. Explain voltage transfer characteristics of an operational amplifier.	6	CO1	K3
12.b)	Explain the following properties of a practical opamp (i) Bandwidth (ii) Slew rate (iii) Input offset voltage (iv) Input offset current	8	CO1	K2
	Module II			

13. a)	Design a fullwave rectifier to rectify an ac signal of 0.2V peak- to-peak. Explain its principle of operation.	7	CO2	K3
13. b)	Draw the circuit diagram of a differential instrumentation amplifier with a transducer bridge and show that the output voltage is proportional to the change in resistance.	7	CO2	K2
	OR			
14.a)	Derive the following characteristics of voltage shunt amplifier: i) Closed loop voltage gain ii)Input resistance iii) Output resistance iv)Bandwidth	7	CO2	К3
14.b)	Explain the working of an inverting Schmitt trigger and draw its transfer characteristics. Moduel III	7	CO2	K2
15 a)	Derive the equation for frequency of oscillation (f0) of a Wein Bridge oscillator. Design a Wein Bridge oscillator for $f0 = 1$ KHz.	7	CO3	К3
15 b)	Derive the equation for the transfer function of a first order wide Band Pass filter.	7	CO3	K3
	OR			
16a	Derive the design equations for a second order Butterworth active low pass filter.	7	CO3	К3
16b	Design a circuit to generate 1KHz triangular wave with 5V peak. Module IV	7	CO3	K3
17 a)	Design a circuit to multiply the incoming frequency by a factor of 5 using 565 PLL.	8	CO4	К3
17 b)	With the help of internal diagram explain the monostable operation of timer IC 555. Draw the input and output waveforms. Derive the equation for pulse width.	6	CO4	K2
	OR			
18 a)	Design a monostable multi-vibrator for a pulse duration of 1ms using IC555.	7	CO4	K3
18 b)	Explain the operation of Phase Locked Loop. What is lock range and capture range?	7	CO4	K2
	Module V			
19 a)	Explain the working of R-2R ladder type DAC. In a 10 bit DAC, reference voltage is given as 15V. Find analog output for digital input of 1011011001.	7	CO5	K2
19 b)	Explain how short circuit, fold back protection and current boosting are done using IC723 voltage regulator.	7	CO5	K2
	OR			
20 a)	With a functional diagram, explain the principle of operation of Successive approximation type ADC.	7	CO5	K2
20 b)	With a neat circuit diagram, explain the operation of a 3-bit flash converter.	7	CO5	K2

БСТААА	DIGITAL SIGNAL	CATEGORY	L	Т	Р	CREDIT
ECT303	PROCESSING	РСС	3	1	0	4

**Preamble:** This course aims to provide an understanding of the principles, algorithms and applications of DSP.

Prerequisite: ECT 204 Signals and systems

**Course Outcomes:** After the completion of the course the student will be able to

CO 1	State and prove the fundamental properties and relations relevant to DFT and solve basic problems involving DFT based filtering methods
CO 2	Compute DFT and IDFT using DIT and DIF radix-2 FFT algorithms
CO 3	Design linear phase FIR filters and IIR filters for a given specification
CO 4	Illustrate the various FIR and IIR filter structures for the realization of the given system function
CO5	Explain the basic multi-rate DSP operations decimation and interpolation in both time and frequency domains using supported mathematical equations
CO6	Explain the architecture of DSP processor (TMS320C67xx) and the finite word length effects

#### Mapping of course outcomes with program outcomes

	РО	PO	PO	РО	РО	РО	PO	PO	PO	PO	PO	PO
	1	2	3	4	5	6	7	8	9	10	11	12
CO 1	3	3	2		2							2
CO 2	3	3	3		3	_						2
CO 3	3	3	3		3							2
CO 4	3	3	2		3	510						2
CO5	2	2	2		2							2
CO6	2	2	-		-							2

#### **Assessment Pattern**

Bloom's Category		Continuous A Tes		End Semester Examination
		1	2	
Remember	K1	10	10	10
Understand	K2	20	20	30
Apply	K3	20	20	60
Analyse	K4			
Evaluate				
Create				

#### Mark distribution

Total Marks	CIE	ESE	ESE Duration
150	50	100	3 hours

#### **Continuous Internal Evaluation Pattern:**

Attendance	: 10 marks
Continuous Assessment Test (2 numbers)	: 25 marks
Assignment/Quiz/Course project	: 15 marks

**End Semester Examination Pattern:** There will be two parts; Part A and Part B. Part A contain 10 questions with 2 questions from each module, having 3 marks for each question. Students should answer all questions. Part B contains 2 questions from each module of which student should answer any one. Each question can have maximum 2 sub-divisions and carry 14 marks.

#### **Course Level Assessment Questions**

# CO1: State and prove the fundamental properties and relations relevant to DFT and solve basic problems involving DFT based filtering methods

- Determine the N-point DFT X(k) of the N point sequences given by (i) x1(n)=sin(2πn/N) n/N) (ii) x2(n)=cos<sup>2</sup>(2πn/N) n/N)
- 2. Show that if x(n) is a real valued sequence, then its DFT X(k) is also real and even

## CO2: Compute DFT and IDFT using DIT and DIF radix-2 FFT algorithms

- 1. Find the 8 point DFT of a real sequence x(n)={1,2,2,2,1,0,0,0,0} using Decimation in frequency algorithm?
- 2. Find out the number of complex multiplications require to perform an 1024 point DFT using(i)direct computation and (ii) using radix 2 FFT algorithm?

#### CO3: Design linear phase FIR filters and IIR filters for a given specification

- 1. Design a linear phase FIR filter with order M=15 and cut-off frequency  $\pi n/N$ ) /6 .Use a Hanning Window.
- Design a low pass digital butter-worth filter using bilinear transformation for the given specifications. Passband ripple ≤1dB, Passband edge:4kHz, Stopband Attenuation:≥40 dB, Stopband edge:6kHz, Sampling requency:24 kHz

# CO4: Illustrate the various FIR and IIR filter structures for the realization of the given system function

1. Obtain the direct form II and transpose structure of the filter whose transfer function is given below.

$$H(z) = \frac{0.44 z^2 + 0.362 z + 0.02}{z^3 + .4 z^2 + .18 z - 0.2}$$

2. Realize an FIR system with the given difference equation y(n)=x(n)-0.5x(n-1)+0.25x(n-2)+0.5x(n-3)-0.4x(n-4)+0.2x(n-5)

# CO5: Explain the basic multi-rate DSP operations decimation and interpolation in both time and frequency domains using supported mathematical equations

- 1. Derive the frequency domain expression of the factor of 2 up-sampler whose input is given by x(n) and transform by X(k)?
- 2. Bring out the role of an anti-imaging filter in a sampling rate converter?

# CO6: Explain the architecture of DSP processor TMS320C67xx and the finite word length effects

- 1. Derive the variance of quantization noise in an ADC with step size  $\Delta$ , assuming uniformly distributed quantization noise with zero mean ?
- 2. Bring out the architectural features of TMS320C67xx digital signal processor?



#### **SYLLABUS**

#### Module 1

Basic Elements of a DSP system, Typical DSP applications, Finite-length discrete transforms, Orthogonal transforms – The Discrete Fourier Transform: DFT as a linear transformation (Matrix relations), Relationship of the DFT to other transforms, IDFT, Properties of DFT and examples. Circular convolution, Linear Filtering methods based on the DFT, linear convolution using circular convolution, Filtering of long data sequences, overlap save and overlap add methods, Frequency Analysis of Signals using the DFT (concept only required)

#### Module 2

Efficient Computation of DFT: Fast Fourier Transform Algorithms-Radix-2 Decimation in Time and Decimation in Frequency FFT Algorithms, IDFT computation using Radix-2 FFT Algorithms, Application of FFT Algorithms, Efficient computation of DFT of Two Real Sequences and a 2N-Point Real Sequence

#### Module 3

Design of FIR Filters - Symmetric and Anti-symmetric FIR Filters, Design of linear phase FIR filters using Window methods, (rectangular, Hamming and Hanning) and frequency sampling method, Comparison of design methods for Linear Phase FIR Filters. Design of IIRDigital Filters from Analog Filters (Butterworth), IIR Filter Design by Impulse Invariance, and Bilinear Transformation, Frequency Transformations in the Analog and DigitalDomain.

#### Module 4

Structures for the realization of Discrete Time Systems - Block diagram and signal flow graph representations of filters, FIR Filter Structures: Linear structures, Direct Form, CascadeForm, IIR Filter Structures: Direct Form, Transposed Form, Cascade Form and Parallel Form, Computational Complexity of Digital filter structures. Multi-rate Digital Signal Processing:

Decimation and Interpolation (Time domain and Frequency Domain Interpretation ), Anti- aliasing and anti-imaging filter.

#### Module 5

Computer architecture for signal processing: Harvard Architecture, pipelining, MAC, Introduction to TMS320C67xx digital signal processor, Functional Block Diagram. Finite word length effects in DSP systems: Introduction (analysis not required), fixed-point and floating-point DSP arithmetic, ADC quantization noise, Finite word length effects in IIRdigital filters: coefficient quantization errors. Finite word length effects in FFT algorithms: Round off errors

#### **Text Books**

- 1. Proakis J. G. and Manolakis D. G., Digital Signal Processing, 4/e, Pearson Education, 2007
- 2. Alan V Oppenheim, Ronald W. Schafer ,Discrete-Time Signal Processing, 3rd Edition , Pearson ,2010

 Mitra S. K., Digital Signal Processing: A Computer Based Approach, 4/e McGraw Hill (India) 2014

#### **Reference Books**

- 4. Ifeachor E.C. and Jervis B. W., Digital Signal Processing: A Practical Approach, 2/e Pearson Education, 2009.
- 5. Lyons, Richard G., Understanding Digital Signal Processing, 3/e. Pearson Education India, 2004.
- 6. Salivahanan S, Digital Signal Processing, 4e, Mc Graw -Hill Education New Delhi, 2019
- Chassaing, Rulph., DSP applications using C and the TMS320C6x DSK. Vol. 13. John Wiley & Sons, 2003.
- 8. Vinay.K.Ingle, John.G.Proakis, Digital Signal Processing: Bookware Companion Series, Thomson, 2004
- 9. Chen, C.T., "Digital Signal Processing: Spectral Computation & Filter Design", Oxford Univ. Press, 2001.
- 10. Monson H Hayes, "Schaums outline: Digital Signal Processing", McGraw HillProfessional, 1999

Module 1       Image: Constraint of the system       Typical       DSP         Basic Elements of a DSP system, Typical DSP       applications, Finite length Discrete transforms, Orthogonal transforms       transforms         The Discrete Fourier Transform: DFT as a linear transformation(Matrix relations),       transformation(Matrix relations),	Lectures     1
Basic Elements of a DSP system, Typical DSP applications, Finite length Discrete transforms, Orthogonal transforms The Discrete Fourier Transform: DFT as a linear transformation(Matrix relations),	1
applications, Finite length Discrete transforms, Orthogonal transforms The Discrete Fourier Transform: DFT as a linear transformation(Matrix relations),	1
transforms The Discrete Fourier Transform: DFT as a linear transformation(Matrix relations),	1
The Discrete Fourier Transform: DFT as a linear transformation(Matrix relations),	
transformation(Matrix relations),	
	1
	1
Relationship of the DFT to other transforms, IDFT	1
Properties of DFT and examples ,Circular convolution	2
Linear Filtering methods based on the DFT- linear	
convolution using circular convolution, Filtering of long data	3
sequences, overlap save and overlap add methods,	
Frequency Analysis of Signals using the DFT(concept only	1
required)	1
Module 2	
Efficient Computation of DFT: Fast Fourier Transform	1
Algorithms	
Radix-2 Decimation in Time and Decimation in Frequency	4
FFT Algorithms	
IDFT computation using Radix-2 FFT Algorithms	2
Application of FFT Algorithms-Efficient computation of DFT of	1
Two Real Sequences and a 2N-Point Real Sequence	
] ] ] ] ]	Frequency Analysis of Signals using the DFT(concept only required) Module 2 Efficient Computation of DFT: Fast Fourier Transform Algorithms Radix-2 Decimation in Time and Decimation in Frequency FFT Algorithms IDFT computation using Radix-2 FFT Algorithms Application of FFT Algorithms-Efficient computation of DFT of

#### **Course Contents and Lecture Schedule**

3.1	Design of FIR Filters- Symmetric and Anti-symmetric FIR Filters,	4
	Design of linear phase FIR filters using Window methods,	
	(rectangular, Hamming and Hanning)	
3.2	Design of linear phase FIR filters using frequency sampling	2
	Method, Comparison of Design Methods for Linear Phase FIR	
	Filters	
3.3	Design of IIR Digital Filters from Analog Filters,	3
	(Butterworth), IIR Filter Design by Impulse Invariance	
3.4	IIR Filter Design by Bilinear Transformation	2
3.5	Frequency Transformations in the Analog and Digital Domain.	1
4	Module 4	
4.1	Structures for the realization of Discrete Time Systems- Block	2
	diagram and signal flow graph representations of	
	filters	
4.2	FIR Filter Structures: (Linear structures), Direct Form	,2
	Cascade Form	
4.3	IIR Filter Structures: Direct Form, Cascade Form and	3
	Parallel Form	
4.3	Computational Complexity of Digital filter structures.	1
4.4	Multi-rate Digital Signal Processing: Decimation and Interpolation	3
	(Time domain and Frequency Domain Interpretation ), Anti-aliasing	
	and anti-imaging filter.	
5	Module 5	
5.1	Computer architecture for signal processing : Harvard Architecture,	3
	pipelining, MAC, Introduction to	
	TMS320C67xx digital signal processor ,Functional Block Diagram	
5.2	Finite word length effects in DSP systems: Introduction	3
	(analysis not required), fixed-point and floating-point DSP	
	arithmetic, ADC quantization noise,	
5.3	Finite word length effects in IIR digital filters: coefficient	2
	quantization errors.	
5.4	Finite word length effects in FFT algorithms: Round off	1
	errors	

The following simulations to be done in Scilab/ Matlab/ LabView/GNU Octave:

- 1. Consider a signal given by x(n)=[1,1,1,1].
  - 1. Compute the DTFT of the given sequence and plot its magnitude and phase
  - 2. Compute the 4 point DFT of the above signal and plot its magnitude and phase
  - 3. Compare the above plots and obtain the relationship?
- 2. Zero pad the sequence x(n) by 4 and compute the 8 point DFT and find the corresponding magnitude and phase plots. Compare the spectra with that in (b) and comment on it.
- 3. The first five values of the 8 point DFT of a real valued sequence x(n) are given by {0.25, 0.125-j0.3, 0, 0.125-j0.06, 0.5}. Determine the DFT of each of the following sequences using properties. Hint :IDFT may not be computed.
  - 1.  $x_1(n)=x((2-n))8$
  - 2.  $x_3(n) = x^2(n)$
  - 3.  $x_4(n)=x(n)e^{j\pi n/N}$  in/4
- 4. a) Develop a function to implement the over-lap add method using circular convolution operation. The format should be function [y]=overlappadd(x,h,N), where y is the output sequence, x is the input sequence and N is the block length>=2\*Length(h)-1.
  - 1. Incorporate the radix-2 FFT implementation in the above function to obtain a high speed overlap add block convolution routine. Choose N=8. Hint :choose N= $2^k$
- 5. Design a low pass digital filter to be used in the given structure



to satisfy the following requirements. Sampling rate of 8000samples/second, Pass band edge of 1500Hz with a ripple of 3dB, Stopband edge of 2000Hz with attenuation of 40 dB, Equiripple passband but monotonic stopband. (Use impulse invariance technique)

- 1. Choose T=1 s for impulse invariance and determine the system function H(z) in parallel form.Plot the log-magnitude response in dB and impulse response h(n)
- Choose T=1/8000 s and repeat the same procedure. Compare this design with that in
   (a) and comment on the effect of T on the impulse invariant design?

6. A filter is described by the following difference equation: UNICATION ENGINEERING

16y(n)+12y(n-1)+2y(n-2)-4y(n-3)-y(n-4)=x(n)-3x(n-1)+11x(n-2)-27x(n-3)+18x(n-4)

- 1. Determine the Direct form filter structure
- 2. Using the Direct form structure, obtain the cascade form filter structure
- 7. Consider a signal given by  $x(n)=(0.5)^n u(n)$ . Decimate the signal by a factor 4 and plot the output in time domain and frequency domain?
  - 1. Interpolate the signal by a factor of 4 and plot the output in time domain and frequency domain?
  - 2. Compare the spectra and obtain the inference?

#### **Model Question Paper**

#### A P J Abdul Kalam Technological University

Fifth Semester B Tech Degree Examination Branch: Electronics and Communication Engg.

#### **Course: ECT 303 DIGITAL SIGNAL PROCESSING**

Time: 3 Hrs

Max. Marks: 100

#### PART A Answer All Questions. Each question carry 3 marks

1 .Derive the relationship of DFT to Z-transform?(3)K32.Find the circular convolution of two sequences  $x_1(n) = \{1, 2, -2, 1, 3\}, x_2(n) = \{2, -1, 3, 1, 1\}$ (3)K33 Illustrate the basic butterfly computation used in decimation in time radix-2 FFT algorithm?(3)K1

4 Bring out the computational advantage of performing an N-point DFT using radix-2 FFT

compared to direct method?

5. Determine the frequency response of a linear phase FIR filter given by the difference equation y(n)=0.15x(n)+0.25x(n-1)+x(n-3). Also find the phase delay (3) K3

6 .An all pole analog filter is given by the transfer function  $H(s)=1/(s^2+5s+6)$ . Find out the transfer function H(z) of the equivalent digital filter using impulse invariance method. Use T=1s (3) K3

7.Obtain the cascade form realization of the third order IIR filter transfer function given by

$$H(z) = \frac{0.44 z^2 + 0.362 z + 0.02}{(z^2 + 0.8 z^2 + .0.5)(z - 0.4)}$$
(3) K3

8. Prove that a factor of L upsampler is a linear-time varying system. (3) K3

9. Differentiate between Harvard architecture and Von-Nuemann Architecture used in processors? (3) K1

10. Express the fraction 7/8 and -7/8 in sign-magnitude, two's compliment and one's compliment format? (3) K3

#### **ELECTPart B** & COMMUNICATION ENGINEERING Answer any one Question from each module. Each question carries 14 Marks

- 11. a) How will you perform linear convolution using circular convolution? Find the linear convolution of the given sequences x(n) = {2, 9,7, 4} and h(n) = {1, 3, 1, 2} using circular convolution?(8) K3
- b) Explain the following properties of DFT a) Linearity b) Complex conjugate property c) Circular Convolution d) Time Reversal(6) K2

A DI A DIDI <sup>OR</sup> I IZATANA	
<ul> <li>12.a.) The first eight points of 14-point DFT of a real valued sequence are {12, -1+j3, 3+j4, 1-j5, -2+j2, 6+j3, -2-j3, 10}</li> <li>i) Determine the remaining points</li> <li>ii) Evaluate x[0] without computing the IDFT of X(k)?</li> <li>iii) Evaluate IDFT to obtain the real sequence ?</li> </ul>	(8)K3
b) Explain with appropriate diagrams, the overlap-add method for filtering of sequences using DFT?	f long data (6) K2
13.a) Compute the 8 point DFT of $x(n) = \{2,1,-1,3,5,2,4,1\}$ using radix-2 decimated	tion in time
FFT algorithm.	(9) K3
b)Bring out how a 2N point DFT of a 2 <mark>N</mark> point sequence can be found using	the
computation of a single N point DFT. OR	(5) K3
14 a.) Find the 8 point DFT of a real sequence x(n)={1,2,2,2,1,0,0,0,0} using radii decimation in frequency algorithm	ix-2 (9)K3
b) Bring out how N-point DFT of two real valued sequences can be found by a single N-point DFT.	computing (5) K3
15.a. Design a linear phase FIR low pass filter having length M = 15 and cut-off f	frequency $\omega_c$
= $\pi/6$ . Use Hamming window.	(10) K3
b.Prove that if $z_1$ is a zero of an FIR filter, then $1/z_1$ is also a zero?	(4) K2
OR	

16. a. Design a digital Butterworth low pass filter with  $\omega_p = \pi/6$ ,  $\omega_s = \pi/4$ , minimum pass band gain = -2 dB and minimum stop band attenuation = 8 dB. Use bilinear transformation.(Take T = 1s) (10) K3

b. What is warping effect in bilinear transformation and how it can be eliminated? (4) K2

# 17.a) Derive and draw the direct form-I, direct form-II and cascade form realization of the

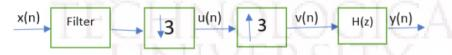
given filter, whose difference equation is given as  

$$y(n)=0.1 y(n-1)+0.2 y(n-2)+3 x(n)+3.6 x(n-1)+0.6 x(n-2)$$
(9) K3

b) Differentiate between anti-aliasing and anti-imaging filters. (5) K2

OR

18.a) Obtain the expression of output y(n) as a function of x(n) for the multi-rate structure given below? (9) K3



b) Draw the transposed direct form II Structure of the system given by the difference equation y(n)=05.y(n-1)-0.25y(n-2)+x(n)+x(n-1). (5)K2

19.a.With the help of a functional block diagram, explain the architecture of TMS320C67xx

DSP processor?	(10) K2

b.What are the prominent features of TMS320C67xx compared to its predecessors ?

(4) K2

## OR

20.a)Explain how to minimize the effect of finite word length in IIR digital filters?	(7) K2
b)Explain the roundoff error models used in FFT algorithms?	(7) K2



ЕСТ305	ANALOG AND DIGITAL	CATEGORY	L	Т	Р	CREDIT
EC 1303	COMMUNICATION	PCC	3	1	0	4

**Preamble:** This course aims to develop analog and digital communication systems.

# Prerequisite: ECT 204 Signals and Systems, MAT 204 Probability, Random Process and

Numerical Methods

Course Outcomes: After the completion of the course the student will be able to

CO 1	Explain the existent analog communication systems.				
CO 2	Apply the concepts of random processes to LTI systems.				
CO 3	Apply waveform coding techniques in digital transmission.				
<b>CO 4</b>	Apply GS procedure to develop digital receivers.				
CO 5	Apply equalizer design to counteract ISI.				
CO 6	Apply digital modulation techniques in signal transmission.				

# Mapping of course outcomes with program outcomes

	PO1	PO2	PO3	PO4	PO5	PO6	PO7	PO8	PO9	PO10	PO11	PO12
CO 1	3	3										
CO 2	3	3	2	3	3							
CO 3	3	3	2	3	3	2				1		2
<b>CO 4</b>	3	3	2	3	3	2						2
CO 5	3	3	2	3	3	2						2
CO 6	3	3	2	3	3	2						2

#### **Assessment Pattern**

Bloom's Category		s Assessment ests	End Semester Examination
	1	2	
Remember	10	10	20
Understand	30	30	60
Apply	10	10	20
Analyse			
Evaluate			
Create			

Mark distribution

Total	CIE	ESE	ESE
Marks			Duration
150	50	100	3 hours

#### **Continuous Internal Evaluation Pattern:**

Attendance	: 10 marks
Continuous Assessment Test (2 numbers)	: 25 marks
Assignment/Quiz/Course project	: 15 marks

**End Semester Examination Pattern:** There will be two parts; Part A and Part B. Part A contain 10 questions with 2 questions from each module, having 3 marks for each question. Students should answer all questions. Part B contains 2 questions from each module of which student should answer any one. Each question can have maximum 2 sub-divisions and carry 14 marks.

#### **Course Level Assessment Questions**

#### Course Outcome 1 (CO1): The existent analog communication system

- 1. What are the needs for analog modulation
- 2. Give the mathematical model of FM signal and explain its spectrum.

#### Course Outcome 2 (CO2): Application of random processes

1. Compute the entropy of a Gaussian random variable.

2. A six faced die is thrown by a player. He gets Rs. 100 if face 6 turns up, loses Rs. 20

if face 3 or 4 turn up, gets Rs. 50 if face 5 turns up and loses Rs 10 if face 1 or 2 turn up. Draw the pdf and CDF for the random variable. Check if it is profitable based on statistical expectation.

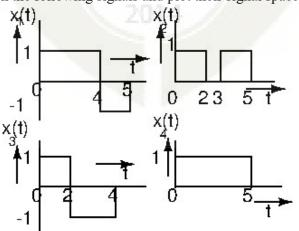
#### Course Outcome 3 (CO3): Waveform coding

1. Compute the A and mu law quantized values of a signal that is normalized to 0.8 with A=32 and mu=255.

2. Design a 3-tap linear predictor for speech signals with the autocorrelation vector [0.95,0.85,0.7,0.6], based on Wiener-Hopf equation. Compute the minimum mean square error.

#### Course Outcome 4 (CO4): G-S Procedure and effects in the channel

1. Apply G-S procedure on the following signals and plot their signal space.



2. Derive the Nyquist criterion for zero ISI.

#### Course Outcome 5 (CO5): Digital modulation

- 1. Give the mathematical model of a BPSK signal and plot its signal constellation.
- 2. Draw the BER-SNR plot for the BPSK system

#### SYLLABUS

#### **Module 1 Analog Communication**

Block diagram of a communication system. Need for analog modulation. Amplitude modulation. Equation and spectrum of AM signal. DSB-SC and SSB systems. Block diagram of SSB transmitter and receiver. Frequency and phase modulation. Narrow and wide band FM and their spectra. FM transmitter and receiver.

#### **Module 2 Review of Random Variables and Random Processes**

Review of random variables – both discrete and continuous. CDF and PDF, statistical averages. (Only definitions, computations and significance) Entropy, differential entropy. Differential entropy of a Gaussian RV. Conditional entropy, mutual information.

Stochastic processes, Stationarity. Conditions for WSS and SSS. Autocorrelation and power spectral density. LTI systems with WSS as input.

#### **Module 3 Source Coding**

Source coding theorems I and II (Statements only). Waveform coding. Sampling and Quantization. Pulse code modulation, Transmitter and receiver. Companding. Practical 15 level A and mu-law companders. DPCM transmitter and receiver. Design of linear predictor. Wiener-Hopf equation. Delta modulation. Slope overload.

#### Module 4 G-S Procedure and Effects in the Channel

Gram-Schmitt procedure. Signal space.

Baseband transmission through AWGN channel. Mathematical model of ISI. Nyquit criterion for zero ISI. Signal modeling for ISI, Raised cosine and Square-root raised cosine spectrum, Partial response signalling and duobinary coding. Equalization. Design of zero forcing equalizer.

Vector model of AWGN channel. Matched filter and correlation receivers. MAP receiver, Maximum likelihood receiver and probability of error.

Capacity of an AWGN channel (Expression only) -- significance in the design of communication schemes.

#### **Module 5 Digital Modulation Schemes**

Digital modulation schemes. Baseband BPSK system and the signal constellation. BPSK

transmitter and receiver. Base band QPSK system and Signal constellations. Plots of BER Vs SNR with analysis. QPSK transmitter and receiver. Quadrature amplitude modulation and signal constellation.

#### **Text Books**

- 1. "Communication Systems", Simon Haykin, Wiley.
- 2. "Digital Communications: Fundamentals and Applications", Sklar, Pearson.
- 3. "Digital Telephony", John C. Bellamy, Wiley

#### References

1. "Principles of Digital Communication," R. Gallager, Oxford University Press

2. "Digital Communication", John G Proakis, Wiley.

#### **Course Contents and Lecture Schedule**

No	Торіс	No. of Lectures
1	Analog Communication	
1.1	Block diagram of communication system, analog and digital systems, need for modulation	2
1.2	Amplitude modulation, model and spectrum and index of modulation	2
1.3	DSB-SC and SSB modulation. SSB transmitter and receiver	2
1.4	Frequency and phase modulation. Model of FM, spectrum of FM signal	2
2	Review of Random Variables	
2.1	Review of random variables, CDF and PDF, examples	2
2.2	Entropy of RV, Differential entropy of Gaussian RV, Expectation, conditional expectation, mutual information	4
2.3	Stochastic processes, Stationarity, WSS and SSS. Autocorrelation and power spectral density. Response of LTI systems to WSS	3
3	Source Coding	
3.1	Source coding theorems I and II	1
3.2	PCM, Transmitter and receiver, companding Practical A and mu law companders	4
3.3	DPCM, Linear predictor, Wiener Hopf equation	3
3.4	Delta modulator	1

4	GS Procedure and Channel Effects	
4.1	G-S procedure	3
4.2	ISI, Nyquist criterion, RS and SRC, PR signalling and duobinary coding	3
4.3	Equalization, design of zero forcing equalizer	3
4.4	Vector model of AWGN channel, Correlation receiver, matched filter	4
4.5	MAP receiver, ML receiver, probability of error	1
4.6	Channel capacity, capacity of Gaussian channel, Its significance in design of digital communication schemes	2
5	Digital Modulation	
5.1	Need of digital modulation in modern communication.	1
5.2	Baseband QPSK system, signal constellation. Effect of AWGN, probability of error (with derivation). BER-SNR curve, QPSK transmitter and receiver.	4
5.3	QAM system	1



# **Model Question Paper**

## A P J Abdul Kalam Technological University

Fifth Semester B Tech Degree Examination Branch:

Electronics and Communication

**COURSE: ECT 305 ANALOG AND DIGITAL COMMUNICATION** 

Time: 3 Hrs

Max. Marks: 100

# PART A

Answer All Questions

1	Explain the need for modulation	(3) <i>K</i> 2
2	Plot the spectrum of an FM signal	(3)K2
3	In a game a six faced die is thrown. If 1 or 2 comes the player	(3) <i>K3</i>
	gets Rs 30, if 3 or 4 the player get <mark>s</mark> Rs 10, if 5 comes he loses	
	Rs. 30 and in the event of 6 he los <mark>es</mark> Rs. 100. Plot the CDF and	
	PDF of gain or loss	
4	Give the conditions for WSS	(3) <i>K</i> 2
5	Compute the step size for a delta modulator without slope over-	(3) <i>K3</i>
	load if the input is $A\cos 2\pi 120t$	
6	State source coding theorems I and II	(3) <i>K</i> 1
7	Give the Nyquist criterion for zero ISI.	(3) <i>K</i> 1
8	Give the mathematical model of ISI	(3) <i>K</i> 2
9	Plot BER against SNR for a BPSK system	(3) <i>K</i> 2
10	Draw the signal constellation of a QPSK system with and with-	(3) <i>K</i> 3
	out AWGN.	

#### PART B

Answer one question from each module. Each question carries 14 mark.

	Module I	
11(A)	Give the model of AM signal and plot its spectrum	(10) <i>K2</i>
	If a sinusoidal is amplitude modulated by the carrier $5 \cos 2\pi 300t$ to a depth of 30 %, compute the power in the resultant AM signal.	(4) <i>K3</i>
	UNIVERSIII	
	OR	
12(A) 12(B)	Explain how SSB is transmitted and received. Compute the bandwidth of the narrow band FM signal with modulating signal frequency of $1kHz$ and index of modulation 0.3	(10) <i>K2</i> (4) <i>K3</i>
	Module II	
13(A) 13(B)	Compute the entropy of Gaussian random variable. Give the relation between autocorrelation and power spectral density of a WSS.	(10) <i>K3</i> (4) <i>K2</i>
	OR	
14(A)	Test whether the random process $X(t) = A\cos 2\pi ft + \theta$ is WSS if $\theta$ is uniformly distributed in the interval $[-\pi, \pi]$	(10) <i>K3</i>
14(B)	Explain mutual information. Give its relation with self in-	(4) <i>K</i> 2
	formation. Estd.	
	Module III	
15(A)	A WSS process with autocorrelation $RX(\tau) = e-\alpha \tau $ is ap-plied to an LTI system with impulse response h(t) = $e-\beta t$ with $ \alpha  > 0$ and $ \beta  > 0$ . Find the output power spectral density	(10)K3
15(B)	Give the conditions for stationarity in the strict sense.	(4) <i>K</i> 2

# OR

16(A)	Find an orthonormal basis set fot the set of signals	(7) <i>K3</i>
	$s_1(t) = Asin(2\pi f_0 t);$ $0 \le t \le T$	
	and $s_2(t) = A\cos(2\pi f_0 t); \qquad 0 \le t \le T$	
	where $f_0 = \frac{m}{7}$ where m is an integer.	
16(B)	Plot the above signal constellation and draw the decision region on it. Compute the probability of error.	(7) <i>K3</i>
	Module IV	
17(A)	Compute the probability of error for maximum likely hood detection of binary transmission.	(8)K3
17(B)	Explain the term matched filter. Plot the BER-SNR curve for a matched filter receiver	(6) <i>K2</i>
	OR	
18(A)	Design a zero forcing equalizer for the channel that is characterized by the fiber term $(10702)$	zed (8) <i>K3</i>
18(B)	by the filter taps {1,0.7,0.3} Explain partial rsponse signaling	(6) <i>K</i> 2
	Module V	
19 For	a shift keying system defined by $s(t) = A_c k \sin(2\pi f_c t) \pm A_c k \cos(2\pi f_c t)$ plot the signal constellation. Compute the probability of error.	(14) <i>K3</i>
	OR	
20(A)	Derive the probability of error for a QPSK system with Gray coding.	(10)K3
20(B)	Draw the BER-SNR plot for a QPSK system	(4) <i>K3</i>

#### ECT 305 Analog and Digital Communication Simulation Assignments

The following simulation assignments can be done with Python/MATLAB/ SCILAB/LabVIEW The following simulations can be done in MATLAB, Python,R or LabVIEW.

#### 1 A-Law and *µ*-Law Characteristics

- Create a vector with say 1000 points that spans from -1 to 1.
- Apply A-Law companding on this vector get another vector. Plot it against the first vector for different A values and appreciate the transfer characteristics.
- Repeat the above steps for  $\mu$ -law as well.

#### 2 Practical A-Law compander

- Implement the 8-bit practical A-law coder and decoder in Appendix B 2 (pp 583–585) in *Digital Telephony by Bellamy*
- Test it with random numbers and speech signals. Observe the 15 levels of quantization.

#### 3 Practical *µ*-Law compander

- Implement the 8-bit practical μ-law coder and decoder in Appendix B 1 (pp 579–581) in *Digital Telephony by Bellamy*
- Test it with random numbers and speech signals. Observe the 15 levels of quantization.

#### 4 BPSK Transmitter and Receiver

- Cretae a random binary sequence of 5000 bit. Convert it into a bipolar NRZ code.
- Create a BPSK mapper that maps bit 0 to zero phase and bit 1 to  $\pi$  phase.
- Plot the real part of the mapped signal against the imaginary part to observe the signal constellation
- Add AWGN of difference variances to the base band BPSK signal and observe the changes in constellation.
- Realize the BPSK transmitter and receiver in Fig. 6.4 in pager 352 in

#### Communication Systems by Simon Haykin.

- Add AWGN of different variances and compute the bit error rate (BER) for different SNR values.
- Plot the BER Vs. SNR.
- Plot the theoretical BER-SNR curve, using Eq. 6.19 in pager 351 in *Communication Systems by Simon Haykin*.

#### 5 QPSK Transmitter and Receiver

- Create a random binary sequence of 5000 bit. Convert it into a bipolar NRZ code.
- Create a QPSK mapper that maps bit patterns 00, 10, 11 and 01 to suitable phase values that are odd multiples of  $\pi_{\frac{\pi}{4}}$
- Plot the real part of the mapped signal against the imaginary part to observe the signal constellation
- Add AWGN of difference variances to the base band QPSK signal and observe the changes in constellation.
- Realize the QPSK transmitter and receiver in Fig. 6.8 in page 359 in *Communication Systems by Simon Haykin*.
- Add AWGN of different variances and compute the bit error rate (BER) for different SNR values.
- Plot the BER Vs. SNR.
- Plot the theoretical BER-SNR curve, using Eq. 6.33 in page 358 in *Communication Systems by Simon Haykin*.

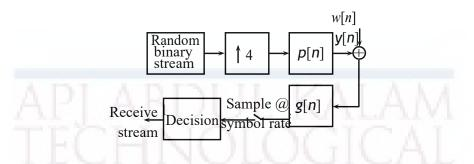
#### 6 Matched Filter Receiver

The task is to develop a matched filter receiver, with zero ISI, as shown in the figure below.


- Generate 5000 random bits and up sample the stream by 4.
- For zero ISI, the impulse reponse of the transmitter and receiver filters are the RRC pulse with  $\alpha = 0.2$ .

$$p(t) = g(t) = \left(\frac{4\alpha}{\pi\sqrt{T}}\right) \left[\frac{\cos(1+\alpha)\frac{\pi t}{T} + \frac{T}{4\alpha t}\sin(1-\alpha)\frac{\pi t}{T}}{1 - \left(\frac{4\alpha t}{T}\right)^2}\right]$$
(1)

• Plot p(t) and its approximate spectrum and appreciate.



• Add AWGN (*w*[*n*]) of different variances and compute the BER-SNR curve for the bit patterns received.



ЕСТ307	CONTROL SYSTEMS	CATEGORY	L	Τ	Р	CREDIT
EC1307	CONTROL STSTEMS	PCC	3	1	0	4

**Preamble:** This course aims to develop the skills for mathematical modelling of various control systems and stability analysis using time domain and frequency domain approaches.

#### Prerequisite: EC202 Signals & Systems

Course Outcomes: After the completion of the course the student will be able to

CO 1	Analyse electromechanical systems by mathematical modelling and derive their transfer functions
CO 2	Determine Transient and Steady State behaviour of systems using standard test signals
CO 3	Determine absolute stability and relative stability of a system
CO 4	Apply frequency domain techniques to assess the system performance and to design a control system with suitable compensation techniques
CO 5	Analyse system Controllability and Observability using state space representation

# Mapping of course outcomes with program outcomes

	PO1	PO2	PO3	PO4	<b>PO5</b>	PO6	<b>PO7</b>	PO8	PO9	PO	PO	PO
										10	11	12
CO	3	3	2		1				1			2
1			-									
CO	3	3	2		1							2
2					11		1					
CO	3	3	3		1	Estel						2
3						S. 14						
CO	3	3	3		1							2
4												
CO	3	3	3		1							2
5						NO.14	1					

#### **Assessment Pattern**

Bloom's Category		Continuous Assessment Tests		End Semester Examination
		1	2	
Remember	K1	10	10	10
Understand	K2	20	20	20
Apply	K3	20	20	70
Analyse	K4			
Evaluate				
Create				

## Mark distribution

Total Marks	CIE	ESE	ESE Duration
150	50	100	3 hours

#### **Continuous Internal Evaluation Pattern:**

Attendance	: 10 marks
Continuous Assessment Test (2 numbers)	: 25 marks
Assignment/Quiz/Course project	: 15 marks

**End Semester Examination Pattern:** There will be two parts; Part A and Part B. Part A contain 10 questions with 2 questions from each module, having 3 marks for each question. Students should answer all questions. Part B contains 2 questions from each module of which student should answer any one. Each question can have maximum 2 sub-divisions and carry 14 marks.

#### **Course Level Assessment Questions**

# Course Outcome 1 (CO1): Analyse electromechanical systems by mathematical modelling and derive their transfer functions

- 1. For the given electrical/ mechanical systems determine transfer function.
- 2. Using block diagram reduction techniques find the transfer function of the given system.
- 3. Find the overall gain for the given signal flow graph using Mason's gain equation.

# Course Outcome 2 (CO2): Determine Transient and Steady State behaviour of systems using standard test signals

- 1. Derive an expression for time response of a given first/ second order system to step/ ramp input.
- 2. Determine step, ramp and parabolic error constants for the given unity feedback control system.
- 3. Obtain the steady state error of a given system when subjected to an input.

## Course Outcome 3 (CO3): Determine absolute stability and relative stability of a system

- 1. Using Ruth Hurwitz criterion, for the given control system determine the location of roots on S- plane and comment on the stability of the system.
- 2. Sketch the Root Locus for the given control system.

3. Compare P, PI and PID controllers.

# Course Outcome 4 (CO4): Apply frequency domain techniques to assess the system performance and to design a control system with suitable compensation techniques

- 1. Explain frequency domain specifications.
- 2. Draw the Nyquist plot for the given control system and determine the range of K for which the system is stable.
- 3. Plot the bode plot for the given transfer function and find the gain margin and phase margin.
- 4. Describe the design procedure of a lag/ lead compensator.

# Course Outcome 5 (CO5): Analyse system Controllability and Observability using state space representation

- 1. Obtain the state space representation of the given electrical/ mechanical system.
- 2. For the given control system, obtain the state equations and output equations:-
- 3. Plot the bode plot for the given transfer function and find the gain margin and phase margin.
- 4. Determine the controllability and observability of the given system.

# **SYLLABUS**

## Module 1:

**Introduction:** Basic Components of a Control System, Open-Loop Control Systems and Closed-Loop Control Systems, Examples of control system

**Feedback and its effects:** Types of Feedback Control Systems, Linear versus Nonlinear Control Systems, Time-Invariant versus Time-Varying Systems.

Mathematical modelling of control systems: Electrical Systems and Mechanical systems.

**Transfer Function from Block Diagrams and Signal Flow Graphs:** impulse response and its relation with transfer function of linear systems. Block diagram representation and reduction methods, Signal flow graph and Mason's gain formula.

## Module 2:

Time Domain Analysis of Control Systems: Introduction- Standard Test signals, Time response specifications.

Time response of first and second order systems to unit step input and ramp inputs, time domain specifications.

Steady state error and static error coefficients.

**Frequency domain analysis:** Frequency domain specifications, correlation between time and frequency responses.

# Module 3:

**Stability of linear control systems:** Concept of BIBO stability, absolute stability, Routh Hurwitz Criterion, Effect of P, PI & PID controllers.

**Root Locus Techniques:** Introduction, properties and its construction, Application to system stability studies. Illustration of the effect of addition of a zero and a pole.

## Module 4:

Nyquist stability criterion: Fundamentals and analysis

Relative stability: gain margin and phase margin. Stability analysis with Bode plot.

**Design of Compensators:** Need of compensators, design of lag and lead compensators using Bode plots.

#### Module 5:

State Variable Analysis of Linear Dynamic Systems: State variables, state equations, state variable representation of electrical and mechanical systems, dynamic equations, merits for higher order differential equations and solution.

Transfer function from State Variable Representation, Solutions of the state equations, state transition matrix

Concept of controllability and observability and techniques to test them - Kalman's Test.

## **Text Books**

- 1. Farid Golnaraghi, Benjamin C. Kuo, Automatic Control Systems, 9/e, Wiley India.
- 2. I.J. Nagarath, M.Gopal: Control Systems Engineering (5th-Edition) —New Age International Pub. Co., 2007.
- 3. Ogata K., Discrete-time Control Systems, 2/e, Pearson Education.

## **Reference Books**

- 1. I.J. Nagarath, M.Gopal: Scilab Text Companion for Control Systems Engineering (3rd-Edition) —New Age International Pub. Co., 2007.
- 2. Norman S. Nise, Control System Engineering, 5/e, Wiley India.
- 3. M. Gopal, Digital Control and State Variable Method, 4/e, McGraw Hill Education India, 2012.
- 4. Ogata K., Modern Control Engineering, Prentice Hall of India, 4/e, Pearson Education,2002.

5. Richard C Dorf and Robert H. Bishop, Modern Control Systems, 9/e, Pearson Education,2001.

# **Course Contents and Lecture Schedule**

No.	Торіс	No. of Lectures
1	Introduction	
1.1	Basic Components of a Control System, Open-Loop Control Systems and Closed-Loop Control Systems, Examples of control system	AM
1.2	Feedback and its effects: Types of Feedback Control Systems, Linear versus Nonlinear Control Systems, Time- Invariant versus Time-Varying Systems	2
1.3	<b>Mathematical modelling of control systems:</b> Electrical Systems and Mechanical systems	3
	Transfer Function from Block Diagrams and Signal	
	Flow Graphs	
1.4	Impulse response and its relation with transfer function of linear systems. Block diagram representation and reduction methods	2
	Signal flow graph and Mason's gain formula	2
2	Time Domain Analysis of Control Systems	
2.1	Introduction- Standard Test signals, Time response specifications	2
2.2	Time response of first and second order systems to unit step input and ramp inputs, time domain specifications	3
2.3	Steady state error and static error coefficients	2
2.4	<b>Frequency domain analysis:</b> Frequency domain specifications, correlation between time and frequency responses.	2
3	Stability of linear control systems	
3.1	Stability of linear control systems: concept of BIBO stability, absolute stability, Routh's Hurwitz Criterion	3
3.2	Effect of P, PI & PID controllers	3
	Root Locus Techniques	
3.3	Introduction, properties and its construction, Application to system stability studies. Illustration of the effect of addition of a zero and a pole	3
4	Nyquist stability criterion	
4.1	Fundamentals and analysis	2
4.2	<b>Relative stability:</b> gain margin and phase margin. Stability analysis with Bode plot	3
4.3	<b>Design of Compensators:</b> Need of compensators, design of lag and lead compensators using Bode plots	4

5	State Variable Analysis of Linear Dynamic Systems	
5.1	State variables, state equations	3
5.2	State variable representation of electrical and mechanical	2
	systems	
5.3	Dynamic equations, merits for higher order differential	2
	equations and solution	
5.4	Transfer function from State Variable Representation,	2
	Solutions of the state equations, state transition matrix	AAA
5.5	Concept of controllability and observability and techniques	4
	to test them - Kalman's Test	AT

# **Simulation Assignments**

The following simulations can be done in Python/ Scilab/ Matlab/ LabView:

- 1. Plot the pole-zero configuration in s-plane for the given transfer function.
- 2. Determine the transfer function for given closed loop system in block diagram representation.
- 3. Plot unit step response of given transfer function and find delay time, rise time, peak time and peak overshoot.
- 4. Determine the time response of the given system subjected to any arbitrary input.
- 5. Plot root locus of given transfer function, locate closed loop poles for different values of k.
- 6. Plot bode plot of given transfer function and determine the relative stability by measuring gain and phase margins.
- 7. Determine the steady state errors of a given transfer function.
- 8. Plot Nyquist plot for given transfer function and determine the relative stability.
- 9. Create the state space model of a linear continuous system.
- 10. Determine the state space representation of the given transfer function.

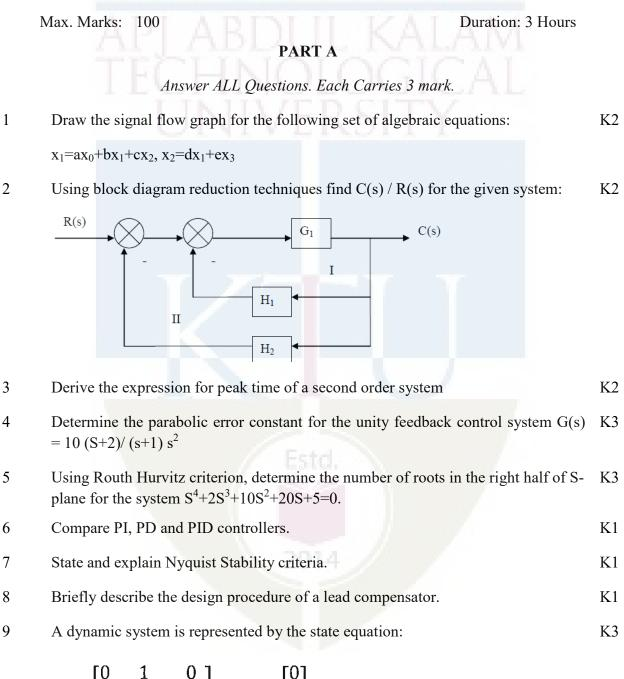
**Model Question paper** 

# APJ ABDUL KALAM TECHNOLOGICAL UNIVERSITY

FIFTH SEMESTER B. TECH DEGREE EXAMINATION, (Model Question Paper)

#### **Course Code: ECT307**

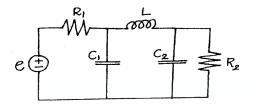
#### **Course Name: CONTROL SYSTEMS**



$$\mathbf{X} = \begin{bmatrix} 0 & 1 & 0 \\ 0 & 0 & 1 \\ 0 & -2 & -3 \end{bmatrix} \qquad \mathbf{X} + \begin{bmatrix} 0 \\ 0 \\ 1 \end{bmatrix} \mathbf{r}$$

Check whether the system is completely controllable.

10 Obtain the state space representation of the given electrical system:



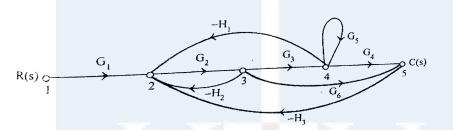


Answer one question from each module; each question carries 14 marks.

# Module - I

 11a. Find the overall gain C(s)/ R(s) for the signal flow graph shown using Mason's gain equation
 7

 CO1

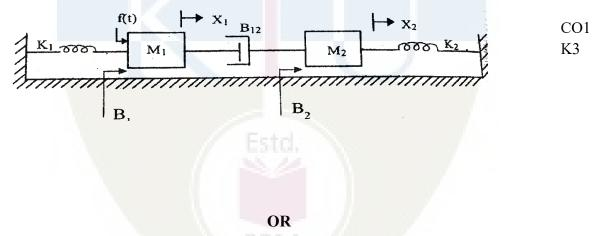


Determine the transfer function  $X_1(s)/F(s)$  for the system shown below:

7

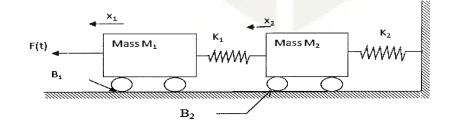
K3

K3



12a.Find the transfer function  $X_2(s)/F(s)$ . Also draw the force voltage analogy of the<br/>given system:8CO1

K3



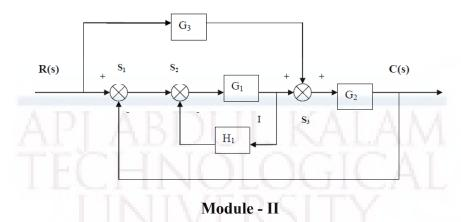
12b.

11b.

K3

7

Determine the overall transfer function of the block diagram shown in below 6 figure: 6



- 13a.The open loop transfer function of a servo system with unity feedback is G(s) = 710/s(0.1s+1). Evaluate the static error constants of the system. Obtain the steadyCO2state error of the system when subjected to an input given by  $r(t)=a_0+a_1t+a_2t^2/2$ K2
- 13b. A unity feedback control system is characterized by an open loop transfer function 7 G(s) = K/s(s+10). Determine the gain K so that the system will have a damping CO2 ratio of 0.5 for this value of K. Determine the settling time, peak overshoot, rise K2 time and peak time for a unit step input.

#### OR

14a.	Find kp, kv, ka and steady state error for a system with open loop transfer function	7
1 41	G(s)H(s) = 15 (s+4) (s+9) / s(s+3) (s+6) (s+8)	CO2
14b.	Derive the expression for time response of a second order under damped system to	K2
	step input.	/ CO2
		K2

# Module - III

15a. Sketch the root locus for 
$$G(s)H(s) = K/s(s+6)(s^2+4s+13)$$
  
CO3  
K3

15b.

The characteristic equation of a system is  $s^7+9s^6+24s^5+24s^4+24s^3+24s^2+23s+15$ . Determine the location of roots on S- plane and hence comment on the stability of the system using Ruth Hurwitz criterion.

16a.	Prove that the breakaway points of the root locus are the solutions of $dK/ds = 0$ .					
16b.	where K is the open loop gain of the system whose open loop transfer function is					
100.	G(s).	K2				
	For a system with, $F(s) = s4 + 22s3 + 10s2 + s + K = 0$ . obtain the marginal value	7				
17a.	of K, and the frequency of oscillations of that value of K.	CO3				
	Module - IV	K3				
	Plot the bode diagram for the transfer function $G(S) = 10/S(1+0.4S)$ (1+0.1S) and	_				
17b.	find the gain margin and phase margin.	7 CO4				
	TECHNOLOGICAL	CO4 K3				
		к <u>э</u> 7				
	The open loop transfer function of a feedback system is given by $G(s) = K / s$	CO4				
	(T1s+1) (T2s+1) Draw the Nyquist plot. Derive an expression for gain K in terms	K3				
	of T1, T2 and specific gain margin Gm.					
	OR					
	ŬŔ					
18a.	A servomechanism has an open loop transfer function of $G(s) = 10 / s (1+0.5s)$	8				
	(1+0.1s) Draw the Bode plot and determine the phase and gain margin. A network	CO4				
	having the transfer function $(1+0.23s)/(1+0.023s)$ is now introduced in tandem.	K3				
	Determine the new gain and phase margins. Comment upon the improvement in					
	system response caused by the network.					
		ſ				
	Draw the Nyquist plot for the system whose open loop transfer function is	6				

18b.Draw the Nyquist plot for the system whose open loop transfer function is6G(s)H(s) = K/S(S+2) (S+10). Determine the range of K for which the closed loopCO4system is stable.K3

# Module - V

19a.	Obtain the state model for the given transfer function $Y(s)/U(s) = 1/(S^2+S+1)$ .	7
		CO5
		K3
19b.	What is transfer matrix of a control system? Derive the equation for transfer	7
	matrix.	CO5
		K2

# OR

20a.	A system is described by the transfer function $Y(s)/U(s) = 10 (s+4)/s (s+2) (s+3)$ .	7
	Find state and output equations of the system.	CO5

- 20b. Determine the state transition matrix of
  - $A = \begin{bmatrix} 2 & 0 \\ -1 & 2 \end{bmatrix}$ CO5

K3

7

K3

	Industrial Economics &	Category	L	Т	Р	CREDIT
HUT 300	Foreign Trade	HSMC	3	0	0	3

**Preamble**: To equip the students to take industrial decisions and to create awareness of economic environment.

# Prerequisite: Nil

Course Outcomes: After the completion of the course the student will be able to

CO1	Explain the problem of scarcity of resources and consumer behaviour, and to evaluate the impact of government policies on the general economic welfare. (Cognitive knowledge level: <b>Understand</b> )
CO2	Take appropriate decisions regarding volume of output and to evaluate the social cost of production. (Cognitive knowledge level: <b>Apply</b> )
CO3	Determine the functional requirement of a firm under various competitive conditions. (Cognitive knowledge level: <b>Analyse</b> )
CO4	Examine the overall performance of the economy, and the regulation of economic fluctuations and its impact on various sections in the society. (Cognitive knowledge level: <b>Analyse</b> )
CO5	Determine the impact of changes in global economic policies on the business opportunities of a firm. (Cognitive knowledge level: <b>Analyse</b> )

# Mapping of course outcomes with program outcomes

	PO1	PO2	PO3	PO4	PO5	PO6	PO7	PO8	PO9	PO10	PO11	PO12
CO1	2										3	
CO2	2	2			2	2	3				3	
CO3	2	2	1								3	
CO4	2	2	1			1					3	
CO5	2	2	1								3	

	Abstract POs defined by National Board of Accreditation							
PO#	Broad PO	PO#	Broad PO					
PO1	Engineering Knowledge	PO7	Environment and Sustainability					
PO2	Problem Analysis	PO8	Ethics					
PO3	Design/Development of solutions	PO9	Individual and team work					
PO4	Conduct investigations of complex problems	PO10	Communication					
PO5	Modern tool usage	PO11	Project Management and Finance					
PO6	The Engineer and Society	PO12	Lifelong learning					

# **Assessment Pattern**

Bloom's Category	Continuous A	End Semester	
	Test 1 (Marks)	Test 2 (Marks)	Examination Marks
Remember	15	15	30
Understand	20	20	40
Apply	15	15	30

# **Mark Distribution**

Total Marks	CIE Marks	ESE Marks	ESE Duration
150	50	100	3 hours

## **Continuous Internal Evaluation Pattern:**

Attendance	: 10 marks
Continuous Assessment - Test (2 numbers)	: 25 marks
Continuous Assessment - Assignment	: 15 marks

### **Internal Examination Pattern:**

Each of the two internal examinations has to be conducted out of 50 marks. First series test shall be preferably conducted after completing the first half of the syllabus and the second series test shall be preferably conducted after completing remaining part of the syllabus. There will be two parts: Part A and Part B. Part A contains 5 questions (preferably, 2 questions each from the completed modules and 1 question from the partly completed module), having 3 marks for each question adding up to 15 marks for part A. Students should answer all questions from Part A. Part B contains 7 questions (preferably, 3 questions each from the completed modules and 1 question from the partly completed module), having a student should answer any 5.

## **End Semester Examination Pattern:**

There will be two parts; Part A and Part B.

Part A : 30 marks

Part B : 70 marks

Part A contains 10 questions with 2 questions from each module, having 3 marks for each question. Students should answer all questions. Part B contains 2 questions from each module of which a student should answer any one. Each question can have maximum 3 sub-divisions and carries 14 marks.

#### **SYLLABUS**

## HUT 300 Industrial Economics & Foreign Trade

#### Module 1 (Basic Concepts and Demand and Supply Analysis)

Scarcity and choice - Basic economic problems- PPC – Firms and its objectives – types of firms – Utility – Law of diminishing marginal utility – Demand and its determinants – law of demand – elasticity of demand – measurement of elasticity and its applications – Supply, law of supply and determinants of supply – Equilibrium – Changes in demand and supply and its effects – Consumer surplus and producer surplus (Concepts) – Taxation and deadweight loss.

#### Module 2 (Production and cost)

Production function – law of variable proportion – economies of scale – internal and external economies – Isoquants, isocost line and producer's equilibrium – Expansion path – Technical progress and its implications – Cobb-Douglas production function - Cost concepts – Social cost: private cost and external cost – Explicit and implicit cost – sunk cost - Short run cost curves - long run cost curves – Revenue (concepts) – Shutdown point – Break-even point.

#### Module 3 (Market Structure)

Perfect and imperfect competition – monopoly, regulation of monopoly, monopolistic completion (features and equilibrium of a firm) – oligopoly – Kinked demand curve – Collusive oligopoly (meaning) – Non-price competition – Product pricing – Cost plus pricing – Target return pricing – Penetration pricing – Predatory pricing – Going rate pricing – Price skimming.

#### Module 4 (Macroeconomic concepts)

Circular flow of economic activities – Stock and flow – Final goods and intermediate goods -Gross Domestic Product - National Income – Three sectors of an economy- Methods of measuring national income – Inflation- causes and effects – Measures to control inflation-Monetary and fiscal policies – Business financing- Bonds and shares -Money market and Capital market – Stock market – Demat account and Trading account - SENSEX and NIFTY.

#### **Module 5 (International Trade)**

Advantages and disadvantages of international trade - Absolute and Comparative advantage theory - Heckscher - Ohlin theory - Balance of payments – Components – Balance of Payments

deficit and devaluation – Trade policy – Free trade versus protection – Tariff and non-tariff barriers.

## **Reference Materials**

- 1. Gregory N Mankiw, 'Principles of Micro Economics', Cengage Publications
- 2. Gregory N Mankiw, 'Principles of Macro Economics', Cengage Publications
- 3. Dwivedi D N, 'Macro Economics', Tata McGraw Hill, New Delhi.
- 4. Mithani D M, 'Managerial Economics', Himalaya Publishing House, Mumbai.
- 5. Francis Cherunilam, 'International Economics', McGraw Hill, New Delhi.

#### Sample Course Level Assessment Questions

### Course Outcome 1 (CO1):

- 1. Why does the problem of choice arise?
- 2. What are the central problems?
- 3. How do we solve the basic economic problems?
- 4. What is the relation between price and demand?
- 5. Explain deadweight loss due to the imposition of a tax.

#### Course Outcome 2 (CO2):

- 1. What is shutdown point?
- 2. What do you mean by producer equilibrium?
- 3. Explain break-even point;

4. Suppose a chemical factory is functioning in a residential area. What are the external costs?

#### Course Outcome 3 (CO3):

- 1. Explain the equilibrium of a firm under monopolistic competition.
- 2. Why is a monopolist called price maker?
- 3. What are the methods of non-price competition under oligopoly?

4. What is collusive oligopoly?

# Course Outcome 4 (CO4):

- 1. What is the significance of national income estimation?
- 2. How is GDP estimated?
- 3. What are the measures to control inflation?
- 4. How does inflation affect fixed income group and wage earners?

# Course Outcome 5 (CO5):

- 1. What is devaluation?
- 2. Suppose a foreign country imposes a tariff on Indian goods. How does it affect India's exports?
- 3. What is free trade?
- 4. What are the arguments in favour of protection?

# **Model Question paper**

# **OP CODE:**

Reg No:

# **APJ ABDUL KALAM TECHNOLOGICAL UNIVERSITY FIFTH /SIXTH SEMESTER B.TECH DEGREE EXAMINATION, MONTH & YEAR**

## **Course Code: HUT 300**

### **Course Name: Industrial Economics & Foreign Trade**

## Max.Marks:100

### **Duration: 3 Hours**

### PART A

## Answer all Questions. Each question carries 3 Marks

- 1. Why does an economic problem arise?
- 2. What should be the percentage change in price of a product if the sale is to be increased by 50 percent and its price elasticity of demand is 2?
- 3. In the production function  $Q = 2L^{1/2}K^{1/2}$  if L=36 how many units of capital are needed to

produce 60 units of output?

- 4. Suppose in the short run AVC 4. Suppose in the short run AVC<P<AC. Will this firm produce or shut down? Give reason.
- 5. What is predatory pricing?
- 6. What do you mean by non- price competition under oligopoly?
- 7. What are the important economic activities under primary sector?
- 8. Distinguish between a bond and share?
- 9. What are the major components of balance of payments?

PAGES:3

Name :

#### PART B

#### (Answer one full question from each module, each question carries 14 marks)

#### **MODULE I**

11. a) Prepare a utility schedule showing units of consumption, total utility and marginal utility, and explain the law of diminishing marginal utility. Point out any three limitations of the law.

b) How is elasticity of demand measured according to the percentage method? How is the measurement of elasticity of demand useful for the government?

#### Or

12. a) Explain the concepts consumer surplus and producer surplus.

b) Suppose the government imposes a tax on a commodity where the tax burden met by the consumers. Draw a diagram and explain dead weight loss. Mark consumer surplus, producer surplus, tax revenue and dead weight loss in the diagram.

#### **MODULE II**

13. a) What are the advantages of large-scale production?

b) Explain Producer equilibrium with the help of isoquants and isocost line. What is expansion path?

#### Or

## 14. a) Explain break-even analysis with the help of a diagram.

- b) Suppose the monthly fixed cost of a firm is Rs. 40000 and its monthly total variable cost is Rs. 60000.
  - i. If the monthly sales is Rs. 120000 estimate contribution and break-even sales.
  - ii. If the firm wants to get a monthly profit of Rs.40000, what should be the sales?
- c) The total cost function of a firm is given as TC=100+50Q 11Q<sup>2</sup>+Q<sup>3</sup>. Find marginal cost when output equals 5 units.

# **MODULE III**

15. a) What are the features of monopolistic competition?

b) Explain the equilibrium of a firm earning supernormal profit under monopolistic competition.

# Or

16.a) Make comparison between perfect competition and monopoly.

b) Explain price rigidity under oligopoly with the help of a kinked demand curve.

## **MODULE IV**

17. a) How is national income estimated under product method and expenditure method?

b) Estimate GDPmp, GNPmp and National income

Private consumption expenditure	= 2000 (in 000 cores) = 500		
Government Consumption	- 500		
NFIA	= -(300)		
Investment	= 800		
Net=exports	=700		
Depreciation	= 400		
Net-indirect tax	= 300		

### Or

- 18. a) What are the monetary and fiscal policy measures to control inflation?
  - b) What is SENSEX?

## **MODULE V**

- 19. a) What are the advantages of disadvantages of foreign trade?
  - b) Explain the comparative cost advantage.

# Or

- 20. a) What are the arguments in favour protection?
  - b) Examine the tariff and non-tariff barriers to international trade.

 $(5 \times 14 = 70 \text{ marks})$ 

	Module 1 (Basic concepts and Demand and Supply Analysis)	7 Hours
1.1	Scarcity and choice – Basic economic problems - PPC	1 Hour
1.2	Firms and its objectives – types of firms	1 Hour
1.3	Utility – Law of diminishing marginal utility – Demand – law of demand	1 Hour
1.4	Measurement of elasticity and its applications	1 Hour
1.5	Supply, law of supply and determinants of supply	1 Hour
1.6	Equilibrium – changes in demand and supply and its effects	1 Hour
1.7	Consumer surplus and producer surplus (Concepts) – Taxation and deadweight loss.	1 Hour
	Module 2 (Production and cost)	7 Hours
2.1	Productions function – law of variable proportion	1 Hour
2.2	Economies of scale – internal and external economies	1 Hour
2.3	producers equilibrium – Expansion path	1 Hour
2.4	Technical progress and its implications – cob Douglas Production function	1 Hour
2.5	Cost concepts – social cost: private cost and external cost – Explicit and implicit cost – sunk cost	1 Hour
2.6	Short run cost curves & Long run cost curves	1 Hour
2.7	Revenue (concepts) – shutdown point – Break-even point.	1 Hour
	Module 3 (Market Structure)	6 hours
3.1	Equilibrium of a firm, MC – MR approach and TC – TR approach	1 Hour
3.2	Perfect competition & Imperfect competition	1 Hour
3.3	Monopoly – Regulation of monopoly – Monopolistic competition	1 Hour
3.4	Oligopoly – kinked demand curve	1 Hour
3.5	Collusive oligopoly (meaning) – Non price competition	1 Hour
3.6	Cost plus pricing – Target return pricing – Penetration, Predatory pricing – Going rate pricing – price skimming	1 Hour

**Teaching Plan** 

	Module 4 (Macroeconomic concepts)	7 Hours				
4.1	Circular flow of economic activities	1 Hour				
4.2	Stock and flow – Final goods and intermediate goods – Gross Domestic Product - National income – Three sectors of an economy	1 Hour				
4.3	Methods of measuring national income	1 Hour				
4.4	Inflation – Demand pull and cost push – Causes and effects	1 Hour				
4.5	Measures to control inflation – Monetary and fiscal policies	1 Hour				
4.6	Business financing – Bonds and shares – Money market and capital market	1 Hour				
4.7	4.7 Stock market – Demat account and Trading account – SENSEX and NIFTY					
	Module 5 (International Trade)	8 Hours				
5.1	Advantages and disadvantages of international trade	1 Hour				
5.2	Absolute and comparative advantage theory	2 Hour				
5.3	Heckscher – Ohlin theory	1 Hour				
5.4	Balance of payments - components	1 Hour				
5.5	Balance of payments deficit and devaluation	1 Hour				
5.6	Trade policy – Free trade versus protection	1 Hour				
5.7	Tariff and non tariff barriers.	1 Hour				

HUT		Category	L	Т	Р	Credit
310	Management for Engineers	НМС	3	0	0	3

**Preamble**: This course is intended to help the students to learn the basic concepts and functions of management and its role in the performance of an organization and to understand various decision-making approaches available for managers to achieve excellence. Learners shall have a broad view of different functional areas of management like operations, human resource, finance and marketing.

# Prerequisite: Nil

**Course Outcomes** After the completion of the course the student will be able to

C01	Explain the characteristics of management in the contemporary context (Cognitive						
COI	Knowledge level: Understand).						
CO2	Describe the functions of management (Cognitive Knowledge level: Understand).						
CO2	Demonstrate ability in decision making process and productivity analysis (Cognitive						
CO3	Knowledge level: Understand).						
CO4	Illustrate project management technique and develop a project schedule (Cognitive						
C04	Knowledge level: Apply).						
CO5	Summarize the functional areas of management (Cognitive Knowledge level:						
05	Understand).						
	Comprehend the concept of entrepreneurship and create business plans (Cognitive						
CO6	Knowledge level: Understand).						

	PO1	PO2	PO3	PO4	PO5	PO6	<b>PO7</b>	PO8	PO9	PO10	PO11	PO12
CO1	2				1	2	2	2		2	1	1
CO2	2				1	1		2	1	2	1	1
CO3	2	2	2	2	1							
CO4	2	2	2	2	1						2	1
CO5	2					1	1		1	2	1	
CO6		2	2	2	1	1	1	1	1	1	1	1

# Mapping of course outcomes with program outcomes

	Abstract POs defined by National Board of Accreditation						
PO1	Engineering Knowledge	PO7	Environment and Sustainability				
PO2	Problem Analysis	PO8	Ethics				
PO3	Design/Development of solutions	PO9	Individual and team work				
PO4	Conduct investigations of complex problems	PO10	Communication				
PO5	Modern tool usage	PO11	Project Management and Finance				
PO6	The Engineer and Society	PO12	Life long learning				

# **Assessment Pattern**

Bloom's	Test 1 (Marks in	Test 2 (Marks in	End Semester Examination
Category	percentage)	percentage)	(Marks in percentage)
Remember	15	15	30
Understand	15	15	30
Apply	20	20	40
Analyse			
Evaluate			
Create			

#### **Mark Distribution**

Total Marks	Total Marks CIE Marks		ESE Duration	
150	50	100	3 Hours	

## **Continuous Internal Evaluation Pattern:**

Attendance	: 10 marks
Continuous Assessment - Test	: 25 marks
Continuous Assessment - Assignment	: 15 marks

## **Internal Examination Pattern:**

Each of the two internal examinations has to be conducted out of 50 marks. First series test shall be preferably conducted after completing the first half of the syllabus and the second series test shall be preferably conducted after completing remaining part of the syllabus. There will be two parts: Part A and Part B. Part A contains 5 questions (preferably, 2 questions each from the completed modules and 1 question from the partly completed module), having 3 marks for each question adding up to 15 marks for part A. Students should answer all questions from Part A. Part B contains 7 questions (preferably, 3 questions each from the completed modules and 1 question from the partly completed module), as student should answer any 5.

## **End Semester Examination Pattern:**

There will be two parts; Part A and Part B. Part A contains 10 questions with 2 questions from each module, having 3 marks for each question. Students should answer all questions. Part B contains 2 questions from each module of which a student should answer any one. Each question can have maximum 2 sub-divisions and carries 14 marks.

#### **SYLLABUS**

#### HUT 310 Management for Engineers (35 hrs)

#### Module 1 (Introduction to management Theory- 7 Hours)

Introduction to management theory, Management Defined, Characteristic of Management, Management as an art-profession, System approaches to Management, Task and Responsibilities of a professional Manager, Levels of Manager and Skill required.

#### Module 2 (management and organization- 5 hours)

Management Process, Planning types, Mission, Goals, Strategy, Programmes, Procedures, Organising, Principles of Organisation, Delegation, Span of Control, Organisation Structures, Directing, Leadership, Motivation, Controlling..

#### Module 3 (productivity and decision making- 7 hours)

Concept of productivity and its measurement; Competitiveness; Decision making process; decision making under certainty, risk and uncertainty; Decision trees; Models of decision making.

#### . Module 4 (project management- 8 hours)

Project Management, Network construction, Arrow diagram, Redundancy. CPM and PERT Networks, Scheduling computations, PERT time estimates, Probability of completion of project, Introduction to crashing.

### Module 5 (functional areas of management- 8 hours)

Introduction to functional areas of management, Operations management, Human resources management, Marketing management, Financial management, Entrepreneurship, Business plans, Corporate social responsibility, Patents and Intellectual property rights.

#### **References:**

- H. Koontz, and H. Weihrich, Essentials of Management: An International Perspective. 8th ed., McGraw-Hill, 2009.
- 2. P C Tripathi and P N Reddy, Principles of management, TMH, 4th edition, 2008.
- 3. P. Kotler, K. L. Keller, A. Koshy, and M. Jha, Marketing Management: A South Asian Perspective. 14th ed., Pearson, 2012.
- 4. M. Y. Khan, and P. K. Jain, Financial Management, Tata-McGraw Hill, 2008.
- 5. R. D. Hisrich, and M. P. Peters, Entrepreneurship: Strategy, Developing, and Managing a New Enterprise, 4th ed., McGraw-Hill Education, 1997.
- D. J. Sumanth, Productivity Engineering and Management, McGraw-Hill Education, 1985.
- K.Ashwathappa, 'Human Resources and Personnel Management', TMH, 3 rd edition, 2005.
- R. B. Chase, Ravi Shankar and F. R. Jacobs, Operations and Supply Chain Management, 14th ed. McGraw Hill Education (India), 2015.

#### **Sample Course Level Assessment Questions**

Course Outcome1 (CO1): Explain the systems approach to management?

**Course Outcome 2 (CO2):** Explain the following terms with a suitable example Goal, Objective, and Strategy.

**Course Outcome 3 (CO3):** Mr. Shyam is the author of what promises to be a successful novel. He has the option to either publish the novel himself or through a publisher. The publisher is offering Mr. Shyam Rs. 20,000 for signing the contract. If the novel is successful, it will sell 200,000 copies. Else, it will sell 10,000 copies only. The publisher pays a Re. 1 royalty per copy. A market survey indicates that there is a 70% chance that the novel will be successful. If Mr. Shyam undertakes publishing, he will incur an initial cost of Rs. 90,000 for printing and marketing., but each copy sold will net him Rs. 2. Based on the given information and the

decision analysis method, determine whether Mr. Shyam should accept the publisher's offer or publish the novel himself.

Course Outcome 4 (CO4): Explain the concepts of crashing and dummy activity in project management.

Course Outcome 5 (CO5): Derive the expression for the Economic order quantity (EOQ)?

Course Outcome 6 (CO6): Briefly explain the theories of Entrepreneurial motivation.?

# Model Question Paper

QP CODE:

Reg No:\_\_\_\_\_

PAGES: 4

Name:

# APJ ABDUL KALAM TECHNOLOGICAL UNIVERSITY FOURTH SEMESTER B.TECH DEGREE EXAMINATION, MONTH & YEAR Course Code: HUT 310

### **Course name: Management for Engineers**

### Max Marks: 100

**Duration: 3 Hours** 

PART-A (Answer All Questions. Each question carries 3 marks)

- 1. "Management is getting things done through other." Elaborate.
- 2. Comment on the true nature of management. Is it a science or an art?
- 3. Planning is looking ahead and controlling is looking back. Comment with suitable examples
- 4. Explain the process of communication?
- 5. Explain the hierarchy of objectives?
- 6. Explain the types of decisions?
- 7. Describe the Economic man model?
- 8. Explain the concepts of crashing and dummy activity in project management.
- 9. Differentiate the quantitative and qualitative methods in forecasting.

10. What are the key metrics for sustainability measurement? What makes the measurement and reporting of sustainability challenging?

# PART-B (Answer any one question from each module)

- 11. a) Explain the systems approach to management. (10)
  - b) Describe the roles of a manager (4)

## OR

12. a) Explain the 14 principles of administrative management? (10)

b) Explain the different managerial skills (4)

13. a) What are planning premises, explain the classification of planning premises. (10)

b) Distinguish between strategy and policy. How can policies be made effective. (4)

#### OR

14 a) Explain three motivational theories. (9)

b) Describe the managerial grid. (5)

15. a) Modern forest management uses controlled fires to reduce fire hazards and to stimulate new forest growth. Management has the option to postpone or plan a burning. In a specific forest tract, if burning is postponed, a general administrative cost of Rs. 300 is incurred. If a controlled burning is planned, there is a 50% chance that good weather will prevail and burning will cost Rs. 3200. The results of the burning may be either successful with probability 0.6 or marginal with probability 0.4. Successful execution will result in an estimated benefit of Rs. 6000, and marginal execution will provide only Rs. 3000 in benefits. If the weather is poor, burning will be cancelled incurring a cost of Rs. 1200 and no benefit. i) Develop a decision tree for the problem. (ii) Analyse the decision tree and determine the optimal course of action. **(8)** 

**b)** Student tuition at ABC University is \$100 per semester credit hour. The Education department supplements the university revenue by matching student tuition, dollars per dollars. Average class size for typical three credit course is 50 students. Labour costs are \$4000 per class, material costs are \$20 per student, and overhead cost are \$25,000 per class. (a) Determine the total factor productivity. (b) If instructors deliver lecture 14 hours per week and the semester lasts for 16 weeks, what is the labour productivity? **(6)** 

#### OR

16. a) An ice-cream retailer buys ice cream at a cost of Rs. 13 per cup and sells it for Rs. 20 per cup; any remaining unsold at the end of the day, can be disposed at a salvage price of Rs. 2.5 per cup. Past sales have ranged between 13 and 17 cups per day; there is no reason to believe that

sales volume will take on any other magnitude in future. Find the expected monetary value and EOL, if the sales history has the following probabilities: (9)

Market Size	13	14	15	16	17
Probability	0.10	0.15	0.15	0.25	0.35

b) At Modem Lumber Company, Kishore the president and a producer of an apple crates sold to growers, has been able, with his current equipment, to produce 240 crates per 100 logs. He currently purchases 100 logs per day, and each log required 3 labour hours to process. He believes that he can hire a professional buyer who can buy a better quality log at the same cost. If this is the case, he increases his production to 260 crates per 100 logs. His labour hours will increase by 8 hours per day. What will be the impact on productivity (measured in crates per labour-hour) if the buyer is hired? What is the growth in productivity in this case? **(5)** 

Activity	Time (Days)	Immediate Predecessors
А	1	-
В	4	А
С	3	А
D	7	А
Е	6	В
F	2	C, D
G	7	E, F
Н	9	D
Ι	4	G, H

17. a) A project has the following list of activities and time estimates:

(a) Draw the network. (b) Show the early start and early finish times. (c) Show the critical path. (10)

b) An opinion survey involves designing and printing questionnaires, hiring and training personnel, selecting participants, mailing questionnaires and analysing data. Develop the precedence relationships and construct the project network. (4)

#### OR

18. a) The following table shows the precedence requirements, normal and crash times, and normal and crash costs for a construction project:

	Immediate	<b>Required</b> T	ime (Weeks)	Cost	(Rs.)
Activity	Predecessors	Normal	Crash	Normal	Crash
А	-	4	2	10,000	11,000
В	А	3	2	6,000	9,000
С	А	2	1	4,000	6,000
D	В	5	3	14,000	18,000
Е	B, C	1	1	9,000	9,000
F	С	3	2	7,000	8,000
G	E, F	4	2	13,000	25,000
Н	D, E	4	1	11,000	18,000
Ι	H, G	6	5	20,000	29,000

Draw the network. (b) Determine the critical path. (c) Determine the optimal duration and the associated cost. (10)

b) Differentiate between CPM and PERT. (4)

19. a) What is meant by market segmentation and explain the process of market segmentation (8) b) The Honda Co. in India has a division that manufactures two-wheel motorcycles. Its budgeted sales for Model G in 2019 are 80,00,000 units. Honda's target ending inventory is 10,00, 000 units and its beginning inventory is 12, 00, 000 units. The company's budgeted selling price to its distributors and dealers is Rs. 40, 000 per motorcycle. Honda procures all its wheels from an outside supplier. No defective wheels are accepted. Honda's needs for extra wheels for replacement parts are ordered by a separate division of the company. The company's target ending inventory is 3,00,000 wheels and its beginning inventory is 2,00,000 wheels. The budgeted purchase price is Rs. 1,600 per wheel.

- (a) Compute the budgeted revenue in rupees.
- (b) Compute the number of motorcycles to be produced.

Compute the budgeted purchases of wheels in units and in rupees.? (6)

#### OR

20. a) a) "Human Resource Management policies and principles contribute to effectiveness, continuity and stability of the organization". Discuss. (b) What is a budget? Explain how sales budget and production budgets are prepared? (10)

b) Distinguish between the following: (a) Assets and Liabilities (b) Production concept and Marketing concept (c) Needs and Wants (d) Design functions and Operational control functions in operations (4)

# **Teaching Plan**

Sl.No	TOPIC	SESSION
	Module I	
1.1	Introduction to management	1
1.2	Levels of managers and skill required	2
1.3	Classical management theories	3
1.4	neo-classical management theories	4
1.5	modern management theories	5
1.6	System approaches to Management,	6
1.7	Task and Responsibilities of a professional Manager	7
	Module 2	
2.1	Management process – planning	8
2.2	Mission – objectives – goals – strategy – policies – programmes – procedures	9
2.3	Organizing, principles of organizing, organization structures	10
2.4	Directing, Leadership	11
2.5	Motivation, Controlling	12
	Module III	
3.1	Concept of productivity and its measurement Competitiveness	13
3.2	Decision making process;	14
3.3	Models in decision making	15
3.4	Decision making under certainty and risk	16
3.5	Decision making under uncertainty	17
3.6	Decision trees	18
3.7	Models of decision making.	19
	Module IV	
4.1	Project Management	20

Sl.No	TOPIC	SESSION				
	Module I					
4.2	Network construction	21				
4.3	Arrow diagram, Redundancy	22				
4.4	CPM and PERT Networks	23				
4.5	Scheduling computations	24				
4.6	PERT time estimates	25				
4.7	Probability of completion of project	26				
4.8	Introduction to crashing					
	Module V					
5.1	Introduction to functional areas of management,	28				
5.2	Operations management	29				
5.3	Human resources management,	30				
5.4	Marketing management	31				
5.5	Financial management	32				
5.6	Entrepreneurship,	33				
5.7	Business plans	34				
5.8	Corporate social responsibility, Patents and Intellectual property rights	35				

MCN 301	DISASTER	Category	L	Т	Р	CREDIT	YEAR OF INTRODUCTION
	MANAGEMENT	Non - Credit	2	0	0	Nil	2019

**Preamble**: The objective of this course is to introduce the fundamental concepts of hazards and disaster management.

# Prerequisite: Nil

Course Outcomes: After the completion of the course the student will be able to

CO1	Define and use various terminologies in use in disaster management parlance and organise each of these terms in relation to the disaster management cycle (Cognitive knowledge level: <b>Understand</b> ).
CO2	Distinguish between different hazard types and vulnerability types and do vulnerability assessment (Cognitive knowledge level: <b>Understand</b> ).
CO3	Identify the components and describe the process of risk assessment, and apply appropriate methodologies to assess risk (Cognitive knowledge level: <b>Understand</b> ).
CO4	Explain the core elements and phases of Disaster Risk Management and develop possible measures to reduce disaster risks across sector and community (Cognitive knowledge level: <b>Apply</b> )
CO5	Identify factors that determine the nature of disaster response and discuss the various disaster response actions (Cognitive knowledge level: <b>Understand</b> ).
CO6	Explain the various legislations and best practices for disaster management and risk reduction at national and international level (Cognitive knowledge level: <b>Understand</b> ).

	PO1	PO2	PO3	PO4	PO5	PO6	PO7	PO8	PO 9	PO1 0	PO1 1	PO1 2
C01		2				2				2		2
CO2	2	3	2		2	2	3			3		2
CO3	2	3	2	2	2	2	3			3		2
CO4	3	3	3		2	2	3					2
CO5	3	3			2	2	3					2
CO6	3					2	3	3				2

# Mapping of course outcomes with program outcomes

	Abstract POs defined by National Board of Accreditation					
PO#	Broad PO	PO#	Broad PO			
PO1	Engineering Knowledge	PO7	Environment and Sustainability			
PO2	Problem Analysis	PO8	Ethics			
PO3	Design/Development of solutions	PO9	Individual and team work			
PO4	Conduct investigations of complex problems	PO10	Communication			
PO5	Modern tool usage	PO11	Project Management and Finance			
PO6	The Engineer and Society	PO12	Life long learning			

#### **Assessment Pattern**

Bloom's Category	Continuous A	End Semester Examination Marks		
	Test 1 (Marks) Test 2 (Marks)			
Remember	10	10	20	
Understand	25	25	50	
Apply	15	15	30	
Analyze				
Evaluate				
Create				

### **Mark Distribution**

Total Marks	CIE Marks	ESE Marks	ESE Duration
150	50	100	3 hours

### **Continuous Internal Evaluation Pattern:**

Attendance	: 10 marks
Continuous Assessment - Test	: 25 marks

Continuous Assessment - Assignment : 15 marks

# **Internal Examination Pattern:**

Each of the two internal examinations has to be conducted out of 50 marks. First series test shall be preferably conducted after completing the first half of the syllabus and the second series test shall be preferably conducted after completing remaining part of the syllabus. There will be two parts: Part A and Part B. Part A contains 5 questions (preferably, 2 questions each from the completed modules and 1 question from the partly completed module), having 3 marks for each question adding up to 15 marks for part A. Students should answer all questions from Part A.

Part B contains 7 questions (preferably, 3 questions each from the completed modules and 1 question from the partly completed module), each with 7 marks. Out of the 7 questions, a student should answer any 5.

## **End Semester Examination Pattern:**

There will be two parts; Part A and Part B. Part A contains 10 questions with 2 questions from each module, having 3 marks for each question. Students should answer all questions. Part B contains 2 questions from each module of which a student should answer any one. Each question can have maximum 2 sub-divisions and carries 14 marks.

# **SYLLABUS**

# MCN 301 Disaster Management

# Module 1

Systems of earth

Lithosphere- composition, rocks, soils; Atmosphere-layers, ozone layer, greenhouse effect, weather, cyclones, atmospheric circulations, Indian Monsoon; hydrosphere- Oceans, inland water bodies; biosphere

Definition and meaning of key terms in Disaster Risk Reduction and Management- disaster, hazard, exposure, vulnerability, risk, risk assessment, risk mapping, capacity, resilience, disaster risk reduction, disaster risk management, early warning systems, disaster preparedness, disaster prevention, disaster mitigation, disaster response, damage assessment, crisis counselling, needs assessment.

# Module 2

Hazard types and hazard mapping; Vulnerability types and their assessment- physical, social, economic and environmental vulnerability.

Disaster risk assessment –approaches, procedures

## Module 3

Disaster risk management -Core elements and phases of Disaster Risk Management

Measures for Disaster Risk Reduction – prevention, mitigation, and preparedness.

Disaster response- objectives, requirements; response planning; types of responses.

Relief; international relief organizations.

## Module 4

Participatory stakeholder engagement; Disaster communication- importance, methods, barriers; Crisis counselling

Capacity Building: Concept – Structural and Non-structural Measures, Capacity Assessment; Strengthening Capacity for Reducing Risk

# Module 5

Common disaster types in India; Legislations in India on disaster management; National disaster management policy; Institutional arrangements for disaster management in India.

The Sendai Framework for Disaster Risk Reduction- targets, priorities for action, guiding principles

# **Reference Text Book**

- 1. R. Subramanian, Disaster Management, Vikas Publishing House, 2018
- 2. M. M. Sulphey, Disaster Management, PHI Learning, 2016
- 3. UNDP, Disaster Risk Management Training Manual, 2016

4. United Nations Office for Disaster Risk Reduction, Sendai Framework for Disaster Risk Reduction 2015-2030, 2015

# Sample Course Level Assessment Questions

# Course Outcome 1 (CO1):

- 1. What is the mechanism by which stratospheric ozone protects earth from harmful UV rays?
- 2. What are disasters? What are their causes?
- 3. Explain the different types of cyclones and the mechanism of their formation
- 4. Explain with examples, the difference between hazard and risk in the context of disaster management
- 5. Explain the following terms in the context of disaster management (a) exposure (b) resilience (c) disaster risk management (d) early warning systems, (e) damage assessment (f) crisis counselling (g) needs assessment

# Course Outcome 2 (CO2):

- 1. What is hazard mapping? What are its objectives?
- 2. What is participatory hazard mapping? How is it conducted? What are its advantages?
- 3. Explain the applications of hazard maps
- 4. Explain the types of vulnerabilities and the approaches to assess them

# Course Outcome 3 (CO3):

1. Explain briefly the concept of 'disaster risk'

- 2. List the strategies for disaster risk management 'before', 'during' and 'after' a disaster
- 3. What is disaster preparedness? Explain the components of a comprehensive disaster preparedness strategy

# **Course Outcome 4 (CO4):**

- 1. What is disaster prevention? Distinguish it from disaster mitigation giving examples
- 2. What are the steps to effective disaster communication? What are the barriers to communication?
- 3. Explain capacity building in the context of disaster management

# Course Outcome 5 (CO5):

- 1. Briefly explain the levels of stakeholder participation in the context of disaster risk reduction
- 2. Explain the importance of communication in disaster management
- 3. Explain the benefits and costs of stakeholder participation in disaster management
- 4. How are stakeholders in disaster management identified?

# **Course Outcome 6 (CO6):**

- 1. Explain the salient features of the National Policy on Disaster Management in India
- 2. Explain the guiding principles and priorities of action according to the Sendai Framework for Disaster Risk Reduction
- 3. What are Tsunamis? How are they caused?
- 4. Explain the earthquake zonation of India

# **Model Question paper**

# **OP CODE:**

Reg No:

# **APJ ABDUL KALAM TECHNOLOGICAL UNIVERSITY**

# FIFTH SEMESTER B.TECH DEGREE EXAMINATION, MONTH & YEAR

# **Course Code: MCN 301**

**Course Name: Disaster Management** 

## Max.Marks:100

## **Duration: 3 Hours**

# PART A

## Answer all Questions. Each question carries 3 Marks

- What is the mechanism by which stratospheric ozone protects earth from harmful UV 1. rays?
- 2 What are disasters? What are their causes?
- 3. What is hazard mapping? What are its objectives?
- Explain briefly the concept of 'disaster risk' 4.
- 5. List the strategies for disaster risk management 'before', 'during' and 'after' a disaster
- 6. What is disaster prevention? Distinguish it from disaster mitigation giving examples
- Briefly explain the levels of stakeholder participation in the context of disaster risk 7. reduction
- 8. Explain the importance of communication in disaster management
- 9. What are Tsunamis? How are they caused?
- 10. Explain the earthquake zonation of India

# Part B

# Answer any one Question from each module. Each question carries 14 Marks

PAGES:3

Name :

11. a. Explain the different types of cyclones and the mechanism of their formation [10]

b. Explain with examples, the difference between hazard and risk in the context of disaster management

[4]

#### OR

12. Ex	plain the following terms in the context of disaster management	[14]
· / 1	posure (b) resilience (c) disaster risk management (d) early warning systems, (e) ment (f) crisis counselling (g) needs assessment	damage
13.	a. What is participatory hazard mapping? How is it conducted? What are its advan	C
		[8]
	b. Explain the applications of hazard maps	[6]
	OR	
14.	Explain the types of vulnerabilities and the approaches to assess them	[14]
15.	a. Explain the core elements of disaster risk management	[8]

b. Explain the factors that decide the nature of disaster response [6]

## OR

- a. What is disaster preparedness? Explain the components of a comprehensive disaster preparedness strategy [6]
  b. Explain the different disaster response actions [8]
  a. Explain the benefits and costs of stakeholder participation in disaster management [10]
  - b. How are stakeholders in disaster management identified? [4]

#### OR

- 18. a. What are the steps to effective disaster communication? What are the barriers to communication? [7]
  - b. Explain capacity building in the context of disaster management [7]

19. Explain the salient features of the National Policy on Disaster Management in India

[14]

## OR

20. Explain the guiding principles and priorities of action according to the Sendai Framework for Disaster Risk Reduction [14]

## **Teaching Plan**

2.1Various Hazard types, Hazard mapping; Different types of Vulnerability types and their assessment1 Hour2.2Vulnerability assessment and types, Physical and social vulnerability1 Hour2.3Economic and environmental vulnerability, Core elements of disaster risk assessment1 Hour2.4Components of a comprehensive disaster preparedness strategy approaches, procedures1 Hour2.5Different disaster response actions1 Hour		Module 1	5 Hours
Oceans, inland water bodies; biosphere1.3Definition and meaning of key terms in Disaster Risk Reduction and Management- disaster, hazard,1 Hour1.4Exposure, vulnerability, risk, risk assessment, risk mapping, capacity, resilience, disaster risk reduction, Disaster risk management, early warning systems1 Hour1.5Disaster preparedness, disaster prevention, disaster, Mitigation, disaster response, damage assessment, crisis counselling, needs assessment.1 Hour2.1Various Hazard types, Hazard mapping; Different types of Vulnerability types and their assessment1 Hour2.2Vulnerability assessment and types, Physical and social vulnerability1 Hour2.3Economic and environmental vulnerability, Core elements of disaster risk assessment1 Hour2.4Components of a comprehensive disaster preparedness strategy approaches, procedures1 Hour3.1Introduction to Disaster risk management, Core elements of Disaster Risk Management1 Hour3.2Phases of Disaster Risk Management, Measures for Disaster Risk Reduction1 Hour	1.1	composition, rocks, Soils; Atmosphere-layers, ozone layer,	1 Hour
and Management- disaster, hazard,Image and Management- disaster, hazard,1.4Exposure, vulnerability, risk, risk assessment, risk mapping, capacity, resilience, disaster risk reduction, Disaster risk management, early warning systems1 Hour1.5Disaster preparedness, disaster prevention, disaster, Mitigation, disaster response, damage assessment, crisis counselling, needs assessment.1 Hour2.1Various Hazard types, Hazard mapping; Different types of Vulnerability types and their assessment1 Hour2.2Vulnerability assessment and types, Physical and social vulnerability1 Hour2.3Economic and environmental vulnerability, Core elements of disaster risk assessment1 Hour2.4Components of a comprehensive disaster preparedness strategy approaches, procedures1 Hour2.5Different disaster response actions1 Hour3.1Introduction to Disaster risk management, Core elements of Disaster Risk Management1 Hour3.2Phases of Disaster Risk Management, Measures for Disaster Risk Reduction1 Hour	1.2		1 Hour
In Column 1capacity, resilience, disaster risk reduction, Disaster risk management, early warning systems1.5Disaster preparedness, disaster prevention, disaster, Mitigation, disaster response, damage assessment, crisis counselling, needs assessment.1.5Disaster preparedness, disaster prevention, disaster, Mitigation, disaster response, damage assessment, crisis counselling, needs assessment.2.1Various Hazard types, Hazard mapping; Different types of Vulnerability types and their assessment2.2Vulnerability assessment and types, Physical and social vulnerability2.3Economic and environmental vulnerability, Core elements of disaster risk assessment2.4Components of a comprehensive disaster preparedness strategy approaches, procedures2.5Different disaster response actions3.1Introduction to Disaster risk management, Core elements of Disaster Risk Management3.2Phases of Disaster Risk Management, Measures for Disaster Risk Reduction	1.3		1 Hour
disaster response, damage assessment, crisis counselling, needs assessment.5 Hours2.1Module 25 Hours2.1Various Hazard types, Hazard mapping; Different types of Vulnerability types and their assessment1 Hour2.2Vulnerability assessment and types, Physical and social vulnerability1 Hour2.3Economic and environmental vulnerability, Core elements of disaster risk assessment1 Hour2.4Components of a comprehensive disaster preparedness strategy approaches, procedures1 Hour2.5Different disaster response actions1 Hour3.1Introduction to Disaster risk management, Core elements of Disaster Risk Management1 Hour3.2Phases of Disaster Risk Management, Measures for Disaster Risk Reduction1 Hour	1.4	capacity, resilience, disaster risk reduction, Disaster risk	1 Hour
2.1Various Hazard types, Hazard mapping; Different types of Vulnerability types and their assessment1 Hour2.2Vulnerability assessment and types, Physical and social vulnerability1 Hour2.3Economic and environmental vulnerability, Core elements of disaster risk assessment1 Hour2.4Components of a comprehensive disaster preparedness strategy approaches, procedures1 Hour2.5Different disaster response actions1 Hour3.1Introduction to Disaster risk management, Core elements of Disaster Risk Management1 Hour3.2Phases of Disaster Risk Management, Measures for Disaster Risk Reduction1 Hour	1.5	disaster response, damage assessment, crisis counselling, needs	1 Hour
Vulnerability types and their assessment2.2Vulnerability assessment and types, Physical and social vulnerability1 Hour2.3Economic and environmental vulnerability, Core elements of disaster risk assessment1 Hour2.4Components of a comprehensive disaster preparedness strategy approaches, procedures1 Hour2.5Different disaster response actions1 Hour3.1Introduction to Disaster risk management, Core elements of Disaster Risk Management1 Hour3.2Phases of Disaster Risk Management, Measures for Disaster Risk Reduction1 Hour		Module 2	5 Hours
vulnerabilityJ1 by J12.3Economic and environmental vulnerability, Core elements of disaster risk assessment1 Hour2.4Components of a comprehensive disaster preparedness strategy approaches, procedures1 Hour2.5Different disaster response actions1 Hour3.1Introduction to Disaster risk management, Core elements of Disaster Risk Management1 Hour3.2Phases of Disaster Risk Management, Measures for Disaster Risk Reduction1 Hour	2.1		1 Hour
disaster risk assessment2.4Components of a comprehensive disaster preparedness strategy approaches, procedures1 Hour2.5Different disaster response actions1 HourModule 35 Hours3.1Introduction to Disaster risk management, Core elements of Disaster Risk Management1 Hour3.2Phases of Disaster Risk Management, Measures for Disaster Risk Reduction1 Hour	2.2		1 Hour
approaches, procedures       1 Hour         2.5       Different disaster response actions       1 Hour         Module 3       5 Hours         3.1       Introduction to Disaster risk management, Core elements of Disaster Risk Management       1 Hour         3.2       Phases of Disaster Risk Management, Measures for Disaster Risk Reduction       1 Hour	2.3		1 Hour
Module 3     5 Hours       3.1     Introduction to Disaster risk management, Core elements of Disaster Risk Management     1 Hour       3.2     Phases of Disaster Risk Management, Measures for Disaster Risk Reduction     1 Hour	2.4		1 Hour
3.1       Introduction to Disaster risk management, Core elements of Disaster Risk Management       1 Hour         3.2       Phases of Disaster Risk Management, Measures for Disaster Risk Reduction       1 Hour	2.5	Different disaster response actions	1 Hour
Disaster Risk Management       3.2         Phases of Disaster Risk Management, Measures for Disaster Risk       1 Hour         Reduction       0		Module 3	5 Hours
Reduction	3.1		1 Hour
3.3 Measures for Disaster prevention, mitigation, and preparedness. 1 Hour	3.2		1 Hour
		Reduction	

3.4	Disaster response- objectives, requirements. Disaster response planning; types of responses.	1 Hour
3.5	Introduction- Disaster Relief, Relief; international relief organizations.	1 Hour
	Module 4	5 Hours
4.1	Participatory stakeholder engagement	1 Hour
4.2	Importance of disaster communication.	1 Hour
4.3	Disaster communication- methods, barriers. Crisis counselling	1 Hour
4.4	Introduction to Capacity Building. Concept – Structural Measures, Non-structural Measures.	1 Hour
4.5	Introduction to Capacity Assessment, Capacity Assessment; Strengthening, Capacity for Reducing Risk	1 Hour
	Module 5	5 Hours
5.1	Introduction-Common disaster types in India.	1 Hour
5.2	Common disaster legislations in India on disaster management	1 Hour
5.3	National disaster management policy, Institutional arrangements for disaster management in India.	1 Hour
5.4	The Sendai Framework for Disaster Risk Reduction and targets	1 Hour
5.5	The Sendai Framework for Disaster Risk Reduction-priorities for action, guiding principles	1 Hour

ECI 221	ANALOG INTEGRATED CIRCUITS	CATEGORY	L	Τ	Р	CREDIT
ECL331	AND SIMULATION LAB	РСС	0	0	3	2

**Preamble:** This course aims to (i) familiarize students with the Analog Integrated Circuits and Design and implementation of application circuits using basic Analog Integrated Circuits (ii) familiarize students with simulation of basic Analog Integrated Circuits.

Prerequisite: ECL202 Analog Circuits and Simulation Lab

Course Outcomes: After the completion of the course the student will be able to

<b>CO</b> 1	Use data sheets of basic Analog Integrated Circuits and design and implement application circuits using Analog ICs.
CO 2	Design and simulate the application circuits with Analog Integrated Circuits using simulation tools.
CO 3	Function effectively as an individual and in a team to accomplish the given task.

## Mapping of course outcomes with program outcomes

	PO1	PO 2	PO3	PO 4	PO5	PO 6	PO7	PO8	PO9	РО	РО	PO
										10	11	12
C01	3	3	3						2			2
CO2	3	3	3	2	3	4		-	2			2
CO3	2	2	2		2				3	2		3

## Assessment Mark distribution

Total Marks	CIE	ESE	ESE Duration
150	75	75	3 hours

## **Continuous Evaluation Pattern**

Attendance	:	15 marks
Continuous Assessment	:	30 marks
Internal Test (Immediately before the second series test)	:	30 marks

**End Semester Examination Pattern:** The following guidelines should be followed regarding awardof marks

(a) Preliminary work	: 15 Marks
(b) Implementing the work/Conducting the experiment	: 10 Marks
(c) Performance, result and inference (usage of equipments and trouble s	shooting): 25 Marks
(d) Viva voce	: 20 marks
(e) Record	: 5 Marks

**General instructions:** End-semester practical examination is to be conducted immediately after the second series test covering entire syllabus given below. Evaluation is to be conducted under the equal responsibility of both the internal and external examiners. The number of candidates evaluated per day should not exceed 20. Students shall be allowed for the examination only on submitting the duly certified record. The external examiner shall endorse the record.

## Course Level Assessment Questions (Examples only)

**Course Outcome 1 (CO1):** Use data sheets of basic Analog Integrated Circuits and design and implement application circuits using Analog ICs.

- 1. Measure important opamp parameters of  $\mu A$  741 and compare them with the data provided in the data sheet
- 2. Design and implement a variable timer circuit using opamp
- 3. Design and implement a filter circuit to eliminate 50 Hz power line noise.

**Course Outcome 2 and 3 (CO2 and CO3):** Design and simulate the application circuits with Analog Integrated Circuits using simulation tools.

- 1. Design a precission rectifier circuit using opamps and simulste it using SPICE
- 2. Design and simulate a counter ramp ADC

## List of Experiments

- I. Fundamentals of operational amplifiers and basic circuits [Minimum seven experiments are to be done]
  - 1. Familiarization of Operational amplifiers Inverting and Non inverting amplifiers, frequency response, Adder, Integrator, Comparators.
  - 2. Measurement of Op-Amp parameters.
  - 3. Difference Amplifier and Instrumentation amplifier.
  - 4. Schmitt trigger circuit using Op–Amps.
  - 5. Astable and Monostable multivibrator using Op-Amps.
  - 6. Waveform generators using Op-Amps Triangular and saw tooth
  - 7. Wien bridge oscillator using Op-Amp without & with amplitude stabilization.

- 8. RC Phase shift Oscillator.
- 9. Active second order filters using Op-Amp (LPF, HPF, BPF and BSF).
- 10. Notch filters to eliminate the 50Hz power line frequency.
- 11. Precision rectifiers using Op-Amp.
- II. Application circuits of 555 Timer/565 PLL/ Regulator(IC 723) ICs [Minimum three experiments are to be done]
  - 1. Astable and Monostable multivibrator using Timer IC NE555
  - 2. DC power supply using IC 723: Low voltage and high voltage configurations, Short circuit and Fold-back protection.
  - 3. A/D converters- counter ramp and flash type.
  - 4. D/A Converters R-2R ladder circuit
  - 5. Study of PLL IC: free running frequency lock range capture range

## III. Simulation experiments [The experiments shall be conducted using SPICE]

- 1. Simulation of any three circuits from Experiments 3, 5, 6, 7, 8, 9, 10 and 11 of section I
- 2. Simulation of Experiments 3 or 4 from section II

#### Textbooks

- 1. D. Roy Choudhary, Shail B Jain, "Linear Integrated Circuits,"
- 2. M. H. Rashid, "Introduction to Pspice Using Orcad for Circuits and Electronics", Prentice Hall

ECL333	DIGITAL SIGNAL PROCESSING	CATEGORY	L	Т	Р	CREDIT
	LABORATORY	PCC	0	0	3	2

#### **Preamble:**

• The following experiments are designed to make the student do real time DSP computing.

Dedicated DSP hardware (such as TI or Analog Devices development/evaluation boards) will be used for realization.

#### **Prerequisites:**

- ECT 303 Digital Signal Processing
- EST 102 Programming in C

#### Course Outcomes: The student will be able to

CO 1	Simulate digital signals.						
CO 2	verify the properties of DFT computationally						
CO 3	<b>CO 3</b> Familiarize the DSP hardware and interface with computer.						
CO 4	Implement LTI systems with linear convolution.						
CO 5	Implement FFT and IFFT and use it on real time signals.						
CO 6	Implement FIR low pass filter.						
<b>CO 7</b> Implement real time LTI systems with block convolution and FFT.							

#### Mapping of Course Outcomes with Program Outcomes

	PO	<b>PO1</b>	PO1	PO1								
	1	2	3	4	5	6	7	8	9	0	1	2
CO1	3	3	1	2	3	0	0	0	3	0	0	1
CO2	3	3	1	2	3	0	0	0	3	0	0	1
CO3	3	3	3	2	3	0	0	0	3	1	0	1
CO4	3	3	1	2	3	0	0	0	3	0	0	1
CO5	3	3	1	1	3	0	0	0	0	0	0	1
CO6	3	3	1	1	3	0	0	0	0	0	0	1
<b>CO7</b>	3	3	1	3	3	0	0	0	3	3	0	0

#### **Assessment Pattern**

#### **Mark Distribution:**

Total Mark	CIE	ESE
150	50	100

#### **Continuous Internal Evaluation Pattern:**

Each experiment will be evaluated out of 50 credits continuously as

Attribute	Mark
Attendance	15
Continuous assessment	30
Internal Test (Immediately before	30
the second series test)	

**End Semester Examination Pattern:** The following guidelines should be followed regarding award of marks

Attribute	Mark
Preliminary work	15
Implementing the work/	10
Conducting the experiment	
Performance, result and inference	25
(usage of equipments and trouble	
shooting)	
Viva voce	20
Record	5

#### **Course Level Assessment Questions**

#### **CO1-Simulation of Signals**

- 1. Write a Python/MATLAB/SCILAB function to generate a rectangular pulse.
- 2. Write a Python/MATLAB/SCILAB function to generate a triangular pulse.

#### **CO2-Verfication of the Properties of DFT**

1. Write a Python/MATLAB/SCILAB function to compute the N-point DFT

matrix and plot its real and imaginary parts.

2. Write a Python/MATLAB/SCILAB function to verify Parseval's theorem for N = 1024.

#### **CO3-Familarization of DSP Hardware**

- 1. Write a C function to control the output LEDs with input switches.
- 2. Write a C function to connect the analog input port to the output port and test with a microphone.

#### **CO4-LTI System with Linear Convolution**

1. Write a function to compute the linear convolution and download to the hardware target and test with some signals.

#### **CO5-FFT** Computation

- 1. Write and download a function to compute N point FFT to the DSP hardware target and test it on real time signal.
- 2. Write a C function to compute IFFT with FFT function and test in on DSP hardware.

#### **CO6-Implementation of FIR Filter**

1. Design and implement an FIR low pass filter for a cut off frequency of  $0.1\pi$  and test it with an AF signal generator.

#### **CO7-LTI Systems by Block Convolution**

1. Implement an overlap add block convolution for speech signals on DSP target.

#### List of Experiments

(All experiments are mandatory.)

# **Experiment 1. Simulation of Signals** Simulate the following signals using Python/ Scilab/MATLAB.

- 1. Unit impulse signal
- 2. Unit pulse signal
- 3. Unit ramp signal
- 4. Bipolar pulse
- 5. Triangular signal

#### **Experiment 2. Verification of the Properties of DFT**

- Generate and appreciate a DFT matrix.
  - 1. Write a function that returns the N point DFT matrix  $\mathbf{V}_{N}$  for a given N.
  - 2. Plot its real and imaginary parts of  $V_N$  as images using *matshow* or *imshow* commands (in Python) for N = 16, N = 64 and N = 1024
  - 3. Compute the DFTs of 16 point, 64 point and 1024 point random sequences using the above matrices.
  - 4. Observe the time of computations for  $N = 2^{\gamma}$  for  $2 \gamma 18 \leq (Y \circ 1 \otimes 1)^{\gamma}$  may use the *time* module in Python).
  - 5. Use some iterations to plot the times of computation against  $\gamma$ . Plot and understand this curve. Plot the times of computation for the *fft* function over this curve and appreciate the computational saving with FFT.
- Circular Convolution.
  - 1. Write a python function *circcon.py* that returns the circular convoluton of an  $N_1$  point sequence and an  $N_2$  point sequence given at the input. The easiest way is to convert a linear convolution into circular convolution with  $N = max(N_1, N_2)$ .
- Parseval's Theorem

For the complex random sequences  $x_1[n]$  and  $x_2[n]$ ,

$$\sum_{n=0}^{N-1} x_1[n] x_2^*[n] = \frac{1}{N} \sum_{k=0}^{N-1} X_1[k] X_2^*[k]$$

- 1. Generate two random complex sequences of say 5000 values.
- **2.** Prove the theorem for these signals.

#### **Experiment 3. Familarization of DSP Hardware**

- 1. Familiarization of the code composer studio (in the case of TI hard- ware) or Visual DSP (in the case of Analog Devices hardware) or any equivalent cross compiler for DSP programming.
- 2. Familiarization of the analog and digital input and output ports of the DSP board.
- 3. Generation and cross compilation and execution of the C code to con- nect the input digital switches to the output LEDs.
- 4. Generation and cross compilation and execution of the C code to con- nect the input analog port to the output. Connect a microphone, speak into it and observe the output electrical signal on a DSO and store it.
- 5. Document the work.

#### **Experiment 4. Linear convolution**

- 1. Write a C function for the linear convolution of two arrays.
- 2. The arrays may be kept in different files and downloaded to the DSP hardware.
- 3. Store the result as a file and observe the output.
- 4. Document the work.

#### **Experiment 5. FFT of signals**

- 1. Write a C function for N point FFT.
- 2. Connect a precision signal generator and apply 1 mV, 1 kHz sinusoid at the analog port.
- 3. Apply the FFT on the input signal with appropriate window size and observe the result.
- 4. Connect microphone to the analog port and read in real time speech.
- **5.** Observe and store the FFT values.
- 6. Document the work.

#### **Experiment 6. IFFT with FFT**

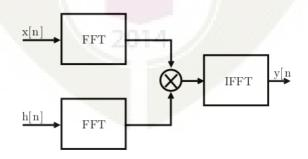
- **1.** Use the FFT function in the previous experiment to compute the IFFT of the input signal.
- 2. Apply IFFT on the stored FFT values from the previous experiments and observe the reconstruction.
- 3. Document the work.

#### **Experiment 7. FIR low pass filter**

- <sup>1.</sup> Use Python/scilab to implement the FIR filter response  $h[n] = \frac{\sin(\omega_c n)}{\pi n}$  for a filter size N = 50,  $\omega_c = 0.1\pi$  and  $\omega_c = 0.3\pi$ .
- 2. Realize the hamming( $w_H[n]$ ) and kaiser ( $w_K[n]$ ) windows.
- 3. Compute h[n]w[n] in both cases and store as file.
- 4. Observe the low pass response in the simulator.
- 5. Download the filter on to the DSP target board and test with 1 mV sinusoid from a signal generator connected to the analog port.
- 6. Test the operation of the filters with speech signals.
- 7. Document the work.

#### **Experiment 8. Overlap Save Block Convolution**

- 1. Use the file of filter coefficients From the previos experiment.
- 2. Realize the system shown below for the input speech signal x[n].



3. Segment the signal values into blocks of length N = 2000. Pad the last

block with zeros, if necessary.

- 4. Implement the overlap save block convolution method
- 5. Document the work.

#### **Experiment 9. Overlap Add Block Convolution**

- 1. Use the file of filter coefficients from the previous experiment.
- 2. Realize the system shown in the previous experiment for the input speech signal *x*[*n*].
- 3. Segment the signal values into blocks of length N = 2000. Pad the last block with zeros, if necessary.
- 4. Implement the overlap add block convolution method
- 5. Document the work.

Schedule of Experiments: Every experiment should be completed in three hours.

#### Textbooks

- Vinay K. Ingle, John G. Proakis, "Digital Signal Processing Using MATLAB."
- 2. Allen B. Downey, "Think DSP: Digital Signal Processing using Python."
- 3. Rulph Chassaing, "DSP Applications Using C and the TMS320C6x DSK (Topics in Digital Signal Processing)"